

CONTENTS

1. INTRODUCTORY STATEMENTS

2. CORE FINANCIAL **STATEMENTS**

3. EXPLANATORY NOTES TO THE ACCOUNTS

Notes 1-39

Page 25

Page 94

4 FINAL STATEMENT & GLOSSARY

Narrative Statement Page 4

Statement of Responsibilities for the Statement of Accounts Page 12

Independent Auditor's **Report to the Members** of Leicester, Leicestershire and Rutland Combined Fire Authority Page 13

Comprehensive Income & Expenditure Statement Page 19 Movement in **Reserves Statement** Page 21

Balance Sheet Page 23

Cash Flow Sheet Page 24

Annual Governance Statement Page 97 **Pension Fund Statement**

Glossary of Terms Page 106

Introductory Statements

Narrative Statement

1. Foreword

our communities and our workplaces.

We must understand who our service users are and what services they need to ensure we can continue to deliver a well-managed service, focused on the end users and to direct our resources efficiently and effectively.

The corporate plan sets out how we will achieve our purpose and describes our service priorities and aims; departmental and district plans will detail how we will successfully achieve our desired outcomes.

Our prevention, protection and response teams will continue to manage the number and impact of incidents and will react effectively when they do happen. Our support teams will enable prevention, protection and response to deliver.

Our staff and our communities must feel safe and have confidence in the quality of the service that we provide and the way in which we deliver it. We've agreed a range of activities within our plan to make sure we continue to achieve our statutory duties and deliver an excellent fire and rescue service.

2. Leicestershire Fire and Rescue Service

Our purpose is Safer People, Safer Places in both Leicester, Leicestershire and Rutland cover an area of more than 979 square miles. It has a network of major motorways, an international airport, large scale businesses, buildings of historical importance and protected wildlife sites.

> It has a mix of urban, semi-rural and rural localities. The population is growing and ageing; at present it stands at just over 1.1 million people living in over 435,000 domestic properties. There are over 34,000 business premises.

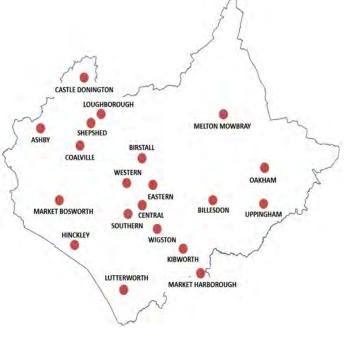
3. The Combined Fire Authority

The Leicester, Leicestershire and Rutland Combined Fire Authority (CFA) govern the Fire and Rescue Service. The CFA is responsible for delivering both an effective fire and rescue service to Leicester, Leicestershire and Rutland and the Corporate Plan and Integrated Risk Management Plan (IRMP). It provides clear leadership for residents and communities to ensure we operate with transparency and accountability.

4. About Us

We have 20 fire stations throughout Leicester, Leicestershire and Rutland, as shown in the map, and a fleet of fire engines and other operational vehicles. We employ just over 600 staff; 464 are firefighters, and the remainder are non-firefighting staff. We attend and resolve over 9,000 emergency incidents each year: fires in buildings,

complex rescue incidents involving road traffic collisions, hazardous materials, buildings collapsing and rescuing people trapped in water.



5. Performance/ Achievements

Performance	2021/22	2022/23		2021/22	2022/23
Incidents			Fire Protection		
Fires	1,968	2,650	Fire safety audits	989	1,413
Road Traffic Collisions	707	710	Building regulations inspections	718	711
False Alarms	2,903	3,290	Fire safety concerns	583	664
Special Services	2,681	2,790	Specific inspections	194	244
	8,259	9,440	Desk based inspections	93	109
			Licensing consultations	290	242
			Fire safety advice requests	310	403
				3,177	3,786
Prevention			Enforcement		
Home fire safety checks	12,938	13,660	Prohibition notices	14	22
Smoke alarms fitted	3,546	4,767	Enforcement (formal) notices	36	62
	16,484	18,427	Action plans	126	138
			Deficiency notices	155	290
			Alteration notices	3	12
			Interim measures	29	37
				363	561

Incident numbers have been higher this year, with a peak in fire incidents during a summer heatwave, where extreme weather conditions were experienced resulting in a significant increase in secondary fires. Fire false alarms have also been higher than expected this year.

There was a continued increase in 'special service' incidents, particularly with Road Traffic Collisions and effecting entry/exit. The number of suicide Incidents attended have also seen an increase.

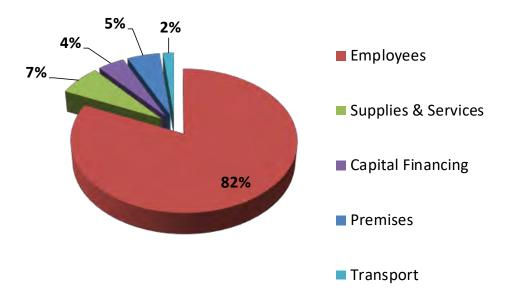
Prevention and Protection activities have continued to increase significantly in the past 12 months. The number of home safety checks reached 13,660 and the number of fire safety audits completed in the Risk Based Inspection Programme also increased, both massively exceeding the 3-year average.

Total Average response times:	2021/22	2022/23
Life Threatening Incidents	10 Mins 23 Secs	10 mins 39 secs
Non-Life Threatening Incidents	9 Mins 50 Secs	9 mins 56 secs

6. Financial Performance

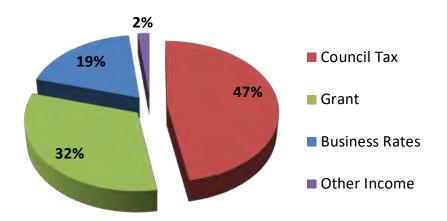
The budget for 2022/23 was set without knowing what level of funding would be available beyond 2022/23, nor how the effect of the agreed higher pay awards and economic downturn would impact us. The CFA addressed the budget pressures in 2022/23 through the use of the budget strategy reserve.

Net expenditure on provision of services was \pounds 42,740k in 2022/23 and \pounds 40,257k in 2021/22. The chart to the right sets out the spend by subjective description.



2022/23 Spend by Category

2022/23 Sources of Funding



The expenditure above is funded through various resources as demonstrated to the left: The Expenditure and Funding analysis in note 2 shows the relationship between the outturn position above and what is reported in the CFA's Comprehensive Income and Expenditure Statement. The CFA's Revenue Outturn report will be reported to the CFA on 21/06/2023.

7. Pension Liabilities

Local Government Pension Scheme (LGPS)


The CFA is a member of the Leicestershire local authority pension scheme. In previous years the CFA has shown a significant liability on the pension fund, however this year the CFA's share of the pension fund assets, exceeds the CFA's obligations due to the rise in long term interest rates leading to expected higher returns on investments. However, the accounting standards require this to be shown as nil due to the CFA's minimum funding contribution for future years being more than the future years service cost. Therefore, following the asset ceiling requirements this year the final position shown is neither an asset nor a liability.

Firefighters Pensions

The CFA recognises a significant liability in respect of the four statutory unfunded firefighter pension schemes. There is no requirement, or legal powers, for the CFA to fund this deficit, and any costs not financed by future levels of employee or employer contributions will be met by grant from the Home Office.

More details on pensions can be found in Note 37.

8. Net Assets



8 DRAFT ANNUAL ACCOUNTS 2022/23

9. Capital

Capital expenditure of £2.8M was incurred in 2022/23. Details of the spending can be seen in the table.

A number of projects initiated in 2022/23 are expected to continue into the next financial year, these include the purchase of 4 appliances, the major refurbishment at Western Station, operational equipment and ICT purchases.

Capital Spend 2022-23					
Category	£000	Spend Includes:			
Vehicles	1,436	6 new appliances including the Aerial Ladder Platform appliance, plus other operational and support vehicles			
Property	830	Western Station refurbishment and other works arising from condition surveys			
Firefighting Equipment	208	Minor equipment items			
ІСТ	266	Upgrades to support systems and servers			
Fire Control	57	Licensing Costs			
Total	2,797				

10. Governance

Details regarding the CFA governance arrangements can be found in the Annual Governance Statement (page 97) along with the significant risks facing the authority.

11. Looking Ahead

The CFA has set a balanced budget for 2023/24. The Revenue and Capital programme for the following 3 years was reported to the CFA on 08/02/2023.

The local government finance settlement for 2023/24 allowed all fire & rescue authorities to increase band D taxes by £5 in 2023/24.

When setting the 2023/24 budget the CFA recognised the need to set a sustainable budget. However, it recognised the budget is going to come under increasing pressure due to future costs relating to higher than budgeted pay awards, removal of the Day Crewing Shift system and potential inflationary impacts.

12. Conclusion

The Authority's Finance and Resources strategy aims to deliver value for money quality services. The Authority will need to continue to ensure that it uses its cash and fixed asset resources in the most efficient and effective way possible. This will be important in maximising available resources whilst operating with prudent financial disciplines.

Further details on the Authority's organisational structure, corporate plans and strategic issues can be found in the Annual Governance Statement.

13. Structure of the Statement of Accounts and Core Accounting Statements

The Statement of Accounts sets out the CFA's income and expenditure for the year, at its financial position at 31 March 2023. It comprises core and supplementary statements, together with disclosure notes. The format and content of the financial statements are prescribed by the CIPFA Code of Practice on Local Authority Accounting in the United Kingdom 2022/23. This is based on International Financial Reporting Standards adopted for use in the public sector context.

The Core Statements are:

- The **Comprehensive Income and Expenditure (CIES) Statement** this shows the net cost of providing services. This statement is prepared on the accounting basis. The Expenditure and Funding Analysis compares the CIES with level of income and expenditure which are taken into account when setting the annual budget and council tax, since certain amounts are disregarded under statute.
- The **Movement in Reserves Statement** is a summary of the changes in the CFA's reserves over the course of the year. Reserves are divided into usable reserves which can be used to fund future expenditure and unusable reserves which are maintained to meet statutory responsibilities.
- The **Balance Sheet** shows the CFA's assets and liabilities at the year end. Net assets are matched by reserves which may be usable or unusable.
- The Cash Flow Statement shows the changes in cash and cash equivalents during the year and explains the reasons.

The Supplementary Financial Statements are:

• The **Annual Governance Statement** provides an overview of the CFA's key governance arrangements and updates readers on the conclusions of the annual review of these, including any changes and improvements that are being made.

The notes to these financial statements provide more detail about the CFA's accounting policies and individual transactions.

Group Accounts Preparation:

The CFA operates a trading company named Forge Health Limited as a wholly owned subsidiary.

It is considered that the interests in Forge Health Limited are not material therefore group accounts are not presented.

Statement of Responsibilities for the Statement of Accounts

THE COMBINED FIRE AUTHORITY'S RESPONSIBILITIES

The Combined Fire Authority is required to;

- i) make arrangements for the proper administration of its financial affairs and to secure that one of its officers has the responsibility for the administration of those affairs. In the CFA that officer is the Treasurer,
- ii) manage its affairs to secure economic, efficient and effective use of resources and safeguard its assets,
- iii) approve the Statement of Accounts.

These accounts are not yet approved by the Combined Fire Authority

Cllr Nicholas Rushton - CHAIR OF THE COMBINED FIRE AUTHORITY

THE TREASURER'S RESPONSIBILITIES

The Treasurer is responsible for the preparation of the Combined fire Authority's Statement of Accounts in accordance with proper practices as set out in the CIPFA/LASAAC Code of Practice on Local Authority Accounting in the United Kingdom (the Code).

In preparing this Statement of Accounts, the Treasurer has:

- i) selected suitable accounting policies and then applied them consistently,
- ii) made judgements and estimates that were reasonable and prudent,
- iii) complied with the local authority Code,
- iv) kept proper accounting records which were up to date,
- v) taken reasonable steps for the prevention and detection of fraud and other irregularities.

Amy Oliver TREASURER OF THE COMBINED FIRE AUTHORITY Date: 31/05/2023

Independent Auditor's Report to the Members of Leicester, Leicestershire and Rutland Combined Fire Authority

Core Financial Statements

Comprehensive Income and Expenditure Statement

The **Comprehensive Income and Expenditure Statement** shows the CFA's actual financial performance for the year on the accounting basis, measured in terms of the resources consumed and generated over the financial period under the relevant accounting standards. This statement is prepared on the accounting basis and shows a surplus in 2022/23 of £156,210k.

Total comprehensive income and expenditure includes various transactions which illustrate aspects of the CFA's financial position but do not impact on the 'bottom line' amounts chargeable to taxpayers, in particular deficits on the revaluation of pension liabilities and deficits on revaluation of property assets.

	2021/22					2022/23	
Gross Expenditure	Gross Income	Net Expenditure			Gross Expenditure	Gross Income	Net Expenditure
£000	£000	£000		Note	£000	£000	£000
44,824	(4,567)	40,257	Combined Fire Authority		46,494	(3,754)	42,740
44,824	(4,567)	40,257	Cost of Services		46,494	(3,754)	42,740
	(110)	(110)	Other Operating Expenditure	11		(135)	(135)
10,939	(31)	10,908	Financing and Investment Income and Expenditure	12	14,118	(385)	13,733
	(47,714)	(47,714)	Taxation and Non-Specific Grant Income and Expenditure	13		(48,319)	(48,319)
55,763	(52,422)	3,341	(Surplus) or Deficit on Provision of Services		60,612	(52,593)	8,019
		(2,263)	(Surplus) or Deficit on Revaluation of Property, Plant and Equipment Assets	24b			(2,622)
		(13,828)	Remeasurement of the Net Defined Benefit Liability	24d			(161,607)
		(16,091)	Other Comprehensive Income & Expenditure				(164,229)
		(12,750)	Total Comprehensive Income & Expenditure				(156,210)

Movement in Reserves Statement

The Movement in Reserves Statement shows the movement in the year on the different reserves held by the authority, analysed into 'usable reserves' (those that can be applied to fund expenditure or reduce local taxation) and other unusable reserves which contain items that illustrate the difference between the authority's financial position under accounting standards ("the accounting basis") and the amount charged to the taxpayer for the year ("the funding basis").

2022/23		General Fund Balance	Earmarked Reserves	Total Usable Reserves	Unusable Reserves	Total Authority Reserves
	Note	£000	£000	£000	£000	£000
Note		23	10		24	
Balance at 31st March 2022 brought forward		(2,987)	(19,167)	(22,154)	477,331	455,177
Total Comprehensive Expenditure and Income		8,019	-	8,019	(164,229)	(156,210)
Adjustments between accounting basis & Funding basis under regulations	9	(8,359)	-	(8,359)	8,359	-
Transfers to/(from) Earmarked Reserves	10	(81)	81	-	-	-
Balance at 31st March 2023 carried forward		(3,408)	(19,086)	(22,494)	321,461	298,967

2021/22		General Fund Balance	Earmarked Reserves	Total Usable Reserves	Unusable Reserves	Total Authority Reserves
	Note	£000	£000	£000	£000	£000
Note		23	10		24	
Balance at 31st March 2021 brought forward		(2,587)	(19,242)	(21,829)	489,756	467,927
Total Comprehensive Expenditure and Income		3,341	-	3,341	(16,091)	(12,750)
Adjustments between accounting basis & Funding basis under regulations	9	(3,666)	-	(3,666)	3,666	-
Transfers to/(from) Earmarked Reserves	10	(75)	75	-	-	-
Balance at 31st March 2022 carried forward		(2,987)	(19,167)	(22,154)	477,331	455,177

Balance Sheet

The Balance Sheet shows the CFA's assets and liabilities.

The top of the Balance Sheet shows the CFA's net assets. Assets include property, plant & equipment, intangible assets, amounts owed to the CFA and the CFA's cash and financial investments. Liabilities include amounts owed by the CFA (including conditional funding received), provisions made in respect of future events, the CFA's borrowing and the deficit on the CFA's pension fund.

The bottom of the Balance Sheet shows how the CFA's net assets are financed by reserves, which are divided into usable and unusable reserves.

2021/22			2022/23
31st March 2022		Note	31st March 2023
£000			£000
53,098 146	Property, Plant & Equipment Intangible Assets	15 16	56,343 194
53,244	Long Term Assets		56,537
314 8,373 14,322	Inventories Short Term Debtors Cash and Cash Equivalents	18 19 20	489 7,510 15,282
23,009	Current Assets		23,281
(1,229) (3,388) (26)	Short Term Borrowing Short Term Creditors Provisions (<1 year)	17a 21 22	(44) (4,367) (50)
(4,643)	Current Liabilities		(4,461)
(439) (11,255) (515,093)	Provisions (>1 year) Long Term Borrowing Net Pensions Liability	22 17a 24d	(333) (11,211) (362,780)
(526,787) (455,177)	Long Term Liabilities Net Assets		(374,324) (298,967)
(22,154) 477,331	Represented by: Usable Reserves Unusable Reserves	23 24a	(22,494) 321,461
455,177	Total Reserves		298,967

Cash Flow Statement

The Cash Flow Statement shows the changes in cash and cash equivalents of the CFA during the reporting period. The statement shows how the CFA generates and uses cash and cash equivalents by classifying cash flows as operating, investing and financing activities. The amount of net cash flows arising from operating activities is a key indicator of the extent to which the operations of the CFA are funded by way of taxation and grant income or from the recipients of services provided by the CFA. Investing activities represent the extent to which cash outflows have been made for resources which are intended to contribute to the CFA's future service delivery.

2021/22			2022/23
£000		Note	£000
3,341	Net (surplus) or deficit on the provision of services		8,019
(8,183)	Adjustments to net surplus or deficit on the provision of services for non-cash movements	25	(13,005)
(4,842)	Net cash flows from Operating Activities		(4,986)
2,156	Net cash flows from Investing Activities	26	2,637
1,541	Net cash flows from Financing Activities	27	1,389
(1,145)	Net (increase) or decrease in cash and cash equivalents		(960)
13,177	Cash in hand, (overdraft) and cash equivalents at the beginning of the reporting period		14,322
14,322	Cash in hand, (overdraft) and cash equivalents at the end of the reporting period		15,282

Explanatory Notes To The Core Financial Statements

Note 1 Accounting Policies

Changes in Accounting Policies

Only minor amendments have been made to the 2022/23 accounting policies to provide users with greater clarity.

Accounting Policies for 2022/23

1. General Principles

The Statement of Accounts summarises the CFA's transactions for the 2022/23 financial year and its position at the year-end of the 31st March 2023. The CFA is required to prepare an annual Statement of Accounts by the Accounts and Audit Regulations 2015 which those regulations require to be prepared in accordance with proper accounting practices. These practices primarily comprise the Code of Practice on Local Authority Accounting in the United Kingdom 2022/23 as applicable to Fire Authorities and the Service Reporting Code of Practice 2022/23 (SeRCOP), supported by International Financial Reporting Standards (IFRS).

The accounting convention adopted in the Statement of Accounts is principally historical cost, modified by the revaluation of certain categories of non-current assets and financial instruments.

All figures in the Statement have been rounded to the nearest £1,000, which may result in some rounding errors.

2. Recognition of Income and Expenditure

Activity is accounted for in the year that it takes place, not simply when cash payments are made or received. In particular:

Revenue from the sale of goods is recognised when the CFA transfers the significant risks and rewards of ownership to the purchaser and it is probable that economic benefits or service potential associated with the transaction will flow to the CFA.

Revenue from the provision of services is recognised when the CFA can measure reliably the percentage of completion of the transaction and it is probable that economic benefits or service potential associated with the transaction will flow to the CFA.

Supplies are recorded as expenditure when they are consumed. Where there is a gap between the date supplies are received and their consumption, they are carried as inventories on the Balance Sheet.

Expenses in relation to services received (including services provided by employees) are recorded as expenditure when the services are received rather than when payments are made.

Interest receivable on investments and payable on borrowings is accounted for respectively as income and expenditure on the basis of the effective interest rate for the relevant financial instrument rather than the cash flows fixed or determined by the contract.

Where revenue or expenditure has been recognised but cash has not been received or paid, a debtor or creditor for the relevant amount is recorded in the

Balance Sheet. Where debts may not be settled, the balance of debtors is written down and a charge made to revenue for the income that might not be collected.

3. Cash and Cash Equivalents

Cash is represented by cash in hand and deposits with financial institutions repayable without penalty on notice of not more than 24 hours. Cash equivalents are highly liquid investments that mature in three months or less from the date of acquisition and that are readily convertible to known amounts of cash with insignificant risk of change in value.

In the Cash Flow Statement, cash and cash equivalents are shown net of bank overdrafts that are repayable on demand and form an integral part of the CFA's cash management.

27

Note 1 Accounting Policies (continued)

4. Prior Year Adjustments, Changes in Accounting Policies and Estimates and Errors.

Prior year adjustments may arise as a result of a change in accounting policies or the need to correct a material error. Changes in accounting estimates are accounted for prospectively, i.e. in the current and future years affected by the change and do not give rise to a prior period adjustment.

Changes in accounting policies are only made when required by proper accounting practices or the change provides more reliable or relevant information about the effect of transactions, other events and conditions on the CFA's financial position or financial performance.

Where a change is made, it is applied retrospectively (unless stated otherwise) by adjusting opening balances and comparative amounts for the prior period as if the new policy had always been applied.

Material errors discovered in prior period are corrected retrospectively by amending opening balances and comparative amounts for the prior period.

5. Charges to Revenue for Non-current Assets

Services and support services are debited with the following amounts to record the cost of holding noncurrent assets during the year:

Depreciation attributable to the assets used
Revaluation and impairment losses on assets where there are no accumulated gains in the Revaluation Reserve against which the losses can be written off

Amortisation of intangible assets.

The CFA is not required to raise council tax to fund depreciation, revaluation and impairment losses or amortisation. However, it is required to make an annual contribution from revenue towards the reduction in its overall borrowing requirement equal to an amount calculated on a prudent basis determined by the CFA in accordance with statutory guidance.

Depreciation, revaluation and impairment losses and amortisation are therefore replaced by the contribution in the General Fund Balance (Minimum Revenue Provision (MRP) or the Statutory Repayment of Loans Fund Advances, by way of an adjusting transaction with the Capital Adjustment Account in the Movement in Reserves Statement (MIRS) for the difference between the two.

6. Council Tax and Non-Domestic Rates

Billing authorities act as agents, collecting council tax and non-domestic rates (NDR) on behalf of the major preceptors (including government for NDR) and, as principals, collecting NDR and council tax for themselves. Billing authorities are required by statute to maintain a separate fund (i.e. the Collection Fund) for the collection and distribution of amounts due in respect of council tax and NDR. Under the legislative framework for the Collection Fund, billing authorities, major preceptors and central government share proportionately the risks and rewards that the amount of council tax and NDR collected could be less or more than predicted.

Accounting for Council Tax and NDR

The council tax and NDR income included in the Comprehensive Income and Expenditure Statement (CIES) is the CFA's share of accrued income for the year. However, regulations determine the amount of council tax and NDR that must be included in the CFA's General Fund. Therefore, the difference between the income included in the CIES and the amount required by regulation to be credited to the General Fund is taken to the Collection Fund Adjustment Account and included as a reconciling item in the MIRS.

The Balance Sheet includes the CFA's share of the year end balances in respect of council tax and NDR relating to arrears, impairment allowances for doubtful debts, overpayments and prepayments and appeals.

7. Employee Benefits

Benefits Payable During Employment

Short-term employee benefits are those due to be settled wholly within 12 months of the year-end. They include wages, salaries, paid annual leave and paid sick leave, bonuses and non-monetary benefits (e.g. provided cars) for current employees and are recognised as an expense for services in the year in which employees render service to the CFA.

An accrual is made for the cost of holidav entitlement earned by the employee but not taken before the end of the financial year. The accrual is made at the wage and salary rates applicable in the following accounting year, being the period in which the employee takes the benefit. The accrual is charged to Services and reversed into the period when the entitlement is taken. To avoid an impact on balances this is reversed in the Movement in Reserves Statement.

Termination Benefits

Termination benefits are payable as a result of a decision by the CFA to terminate an officer's employment before the normal retirement date or an officer's decision to accept voluntary redundancy.

These costs are charged on an accruals basis to the appropriate service when the CFA is committed to the termination, or makes an offer to encourage voluntary redundancy.

Where termination benefits involve the enhancement of pensions, the General Fund Balance is required to be charged, however this is adjusted (in line with regulations) in the Movement in Reserves Statement to reflect the cash paid rather than the liability incurred under accounting standards.

Post - Employment Benefits

Employees of the CFA are members of one of two pension schemes, all of which are accounted for as defined benefits schemes.

- The Local Government Pension Scheme (LGPS), for which Hymans Robertson calculate the liability as at the 31st March 2023 and which Leicestershire County Council administer.

- The Firefighters' Pension Scheme 2015, for which the Government Actuary's Department (GAD) calculate the liability:

The Firefighters' Pension Scheme 2015 does not have the usual type of pension fund found in the private sector which uses investments to help meet scheme liabilities. The CFA is required to maintain a Firefighters' pension fund which:

~ receives employee and employer contributions and transfer values from other schemes, and

~ pays out benefits and transfer values to other schemes.

The CFA does not have the power to invest assets in the Firefighters' pension scheme as would normally be the case with a pension fund. If the fund has insufficient money to meet all of its pension liabilities, the Secretary of State will make up the shortfall; if the time and the expected return on scheme assets fund is in surplus, the Secretary of State will take the excess to cover any shortfall in the funds of other Authorities.

The liabilities attributable to the CFA are included in the Balance Sheet on an actuarial basis using the projected unit method - i.e. an assessment of the future payments that will be made in relation to retirement benefits earned to date by employees, based on assumptions about mortality rates, employee turnover rates etc, and projections of earnings for current employees.

Liabilities are discounted to their value at current prices, using a discount rate of 4.75% for the LGPS and 4.65% for the Firefighter's schemes.

The assets of the LGPS attributable to the CFA are included in the Balance Sheet at their fair value: The change in the pensions asset/liability is analysed into the following six components:

- Current service cost - the increase in liabilities as a result of years of service earned this year allocated in the CIES to the services for which the emplovees worked

- Past service costs - the increase in liabilities arising from current year decisions whose effect relates to years of service earned in earlier years debited to the Surplus or Deficit on the Provision of Services in the CIES

- Net interest on the net defined benefit liability - the net of the expected increase in the present value of liabilities over the year arising from the passage of discounted at the discount rate used for the liabilities. This is part of Financing & Investment Income & Expenditure.

- Gains/ Losses on settlements and curtailments – the results of actions to relieve the CFA of liabilities or events that reduce the expected future service or accrual of benefits of employees – debited to the Net Cost of Services as part of Non-Distributed Costs.

- Re-measurements of the net defined benefit obligation – this is the change in the net pensions liability over the year attributable to changes in demographic and financial assumptions.

- Contributions paid to the Leicestershire County Council Pension Fund – cash paid as employer's contributions to the pension fund.

In relation to retirement benefits, statutory provisions require the General Fund Balance to be charged with the amount payable by the CFA to the pension fund or directly to pensioners in the year, not the amount calculated according to the relevant accounting standards. In the MIRS, this means that there are transfers to and from the Pensions Reserve to remove the notional debits and credits for retirement benefits and replace them with debits for the cash paid to the pension fund and pensioners and any such amounts payable but unpaid at the year-end. The negative balance that arises on the Pensions Reserve thereby measures the beneficial impact to the General Fund of being required to account for retirement benefits on the basis of cash flows rather than as benefits are earned by employees.

Discretionary Benefits

The CFA also has restricted powers to make discretionary awards of retirement benefits in the event of early retirements. Any liabilities estimated to arise as a result of an award to any member of staff are accrued in the year of the decision to make the award and accounted for using the same policies as are applied to the LGPS scheme.

8. Events After the Balance Sheet Date

Events after the Balance Sheet date are those events, both favourable and unfavourable, that occur between the end of the reporting period and the date when the Statement of Accounts is authorised for issue. Two types of events can be identified:

- those that provide evidence of conditions that existed at the end of the reporting period - the Statement of Accounts is adjusted to reflect such events.

- those indicative of conditions that arose after the reporting period - the Statement of Accounts is not adjusted to reflect such events, but where a category of events would have a material effect, disclosure is made in the notes of the nature of the events and their estimated financial effect.

Events taking place after the date of authorisation for issue are not reflected in the Statement of Accounts.

9. Financial Instruments

Financial Liabilities

Financial liabilities are recognised on the Balance Sheet when the CFA becomes a party to the contractual provisions of a financial instrument and are initially measured at fair value and are carried at their amortised cost. Annual charges to the Financing and Investment Income and Expenditure line in the CIES for interest payable are based on the carrying amount of the liability.

For most of the borrowings that the CFA has, this means that the amount presented in the Balance Sheet is the outstanding principal repayable (plus accrued interest) and interest charged to the CIES is the amount payable for the year according to the loan agreement.

Financial Assets

Financial assets are classified based on a classification and measurement approach that reflects the business model for holding the financial assets and their cashflow characteristics. There are three main classes of financial assets measured at:

- Amortised Cost
- Fair value through profit or loss (FVPL), and
- Fair value through other comprehensive income (FVOCI)

The authority's business model is to hold investments to collect contractual cash flows. Financial assets are therefore classified as amortised cost, except for those whose contractual payments are not solely payment of principal and interest (i.e. where the cash flows do not take the form of a basic debt instrument).

10. Government Grants and Contributions

Whether paid on account, by instalments or in arrears, government grants and third party contributions and donations are recognised as due to the CFA when there is reasonable assurance that:

- the CFA will comply with the conditions attached to payments, and

- the monies will be received.

Amounts recognised as due to the CFA are not credited to the CIES until conditions attached to the grant or contribution have been satisfied. Conditions are stipulations that specify that the future economic benefits or service potential embodied in the asset in the form of the grant or contribution are required to be consumed by the recipient as specified, or future economic benefits or service potential must be returned to the transferor.

Monies advanced as grants and contributions for which conditions have not been satisfied are carried in the Balance Sheet as creditors.

11. Intangible Assets

Expenditure on non-monetary assets that do not have physical substance but are controlled by the CFA as a result of past events, e.g. software licences, is capitalised when it is expected that future economic benefits or service potential will flow from the intangible asset to the CFA.

12. Interests in Companies and Other Entities

The CFA has an interest in Forge Health Limited that has the status of a wholly owned subsidiary. An annual review in accordance with paragraph 9.1.1.7 of the CIPFA Code of Practice on Local Authority Accounting in the United Kingdom 2022/23 has been undertaken and it is considered that this interest is not material therefore Group Accounts are not prepared. The income, expenditure, assets and liabilities of Forge Health Limited are not included in the main statements of the CFA. Note 28 gives details.

The CFA is one of twelve members of the Fire & Rescue Indemnity Company Limited (FRIC). The CFA's risk protection arrangements are provided through the pooled funds of the company. Further details of payments to FRIC are provided in Note 33.

13. Value Added Tax

VAT payable is included as an expense only to the extent that it is not recoverable from His Majesty's Revenue and Customs. VAT receivable is excluded from income.

14. Leases

Leases are classified as finance leases where the terms of the lease transfer substantially all the risks and rewards incidental to ownership of the property, plant or equipment from the lessor to the lessee. All other leases are classified as operating leases.

Where a lease covers both land and buildings, each element is considered separately for classification. Arrangements that do not have the legal status of a lease but convey a right to use an asset in return for payment are accounted for under this policy.

CFA as Lessor

The following agreements with the CFA remain:

- East Midlands Ambulance Service (EMAS) for the occupation of an area within Headquarters & Coalville Fire Station.

- Police and Crime Commissioner for Leicestershire for the occupation of an area within Coalville Fire Station.

CFA as Lessee

Property, plant and equipment held under finance leases is recognised on the Balance Sheet at the commencement of the lease at its fair value measured at the lease's inception (or the present value of the minimum lease payments, if lower). The asset recognised is matched by a liability for the obligation to pay the lessor.

Lease payments are apportioned between;

- A charge for the acquisition of the interest in the property, plant or equipment - applied to write down the lease liability, and

- A finance charge (debited to the Financing and Investment Income and Expenditure line in the CIES).

15. Property Plant and Equipment

Assets that have a physical substance and are held for use in the provision of services, for rental to others, or for administrative purposes and that are expected to be used during more than one financial year are classified as property, plant and equipment.

Recognition

Expenditure on the acquisition, creation or enhancement of property, plant and equipment is capitalised on an accruals basis, provided it is probable that the future economic benefits or service potential associated with the item will flow to the CFA and the cost of the item can be measured reliably. Expenditure that maintains but does not add to an asset's potential to deliver future economic benefits or service potential (i.e. repairs and maintenance) or is under a £5k de-minimus limit is charged as an expense when it is incurred.

Measurement

Assets are initially measured at cost, comprising all expenditure that is directly attributable to bringing the asset into working condition for its intended use. The CFA does not capitalise borrowing costs incurred whilst assets are under construction.

The cost of assets acquired other than by purchase is deemed to be its fair value. Assets are then carried in the Balance Sheet using the following measurement bases:

- Offices and workshops - current value, determined as the amount that would be paid for the asset in its existing use

- Fire stations - due to the specialised nature of the asset existing use value (EUV) cannot be assessed so it is held at depreciated replacement cost (DRC)

- assets under construction - depreciated historical cost

- All other assets - current value, determined as the amount that would be paid for the asset under EUV.

Where there is no market-based evidence of current value because of the specialist nature of an asset, depreciated replacement cost (DRC) is used as an estimate of current value.

Where non-property assets that have short useful lives or low values (or both), depreciated historical cost basis is used as a proxy for current value.

Assets included in the Balance Sheet at current value are revalued annually. The latest valuation exercise was carried out by Cameron Butler BLE (Hons) MRICS of FHP Property Consultants. The asset values used in the accounts are based on a certificate issued by FHP Property Consultants on all properties as at the 31st March 2023.

The Revaluation Reserve contains revaluation gains recognised since 1st April 2007 only, the date of its formal implementation. Gains arising before that date have been consolidated into the CAA.

Impairment

Assets are assessed at each year-end as to whether there is any indication that an asset may be impaired. Where indications exist and any possible differences are estimated to be material, the recoverable amount of the asset is estimated and, where this is less than the carrying amount of the asset, an impairment loss is recognised for the shortfall.

Depreciation

Depreciation is provided for on all property, plant and equipment assets by the systematic allocation of their depreciable amounts over their useful lives. An exception is made for assets without a determinable finite useful life (i.e. freehold land) and assets that are not yet available for use (i.e. assets under construction).

Depreciation is calculated on the following bases:

- Buildings straight line allocation over the useful life of the property as estimated by the valuer.
- Vehicles, plant, furniture and equipment a percentage of the value of each asset in the Balance Sheet

Where an item of Property, Plant and Equipment asset has a major component whose cost is significant in relation to the total cost of the item and the significant life is different, the components are depreciated separately.

Revaluation gains are also depreciated, with an amount equal to the difference between current value depreciation charged on assets and the depreciation that would have been chargeable based on their historical cost being transferred each year from the Revaluation Reserve to the CAA.

Disposals and Non-Current Assets Held for Sale

When it becomes probable that the carrying amount of an asset will be recovered principally through a sale transaction rather than through its continuing use, it is reclassified as an Asset Held for Sale. The asset is revalued immediately before reclassification and then carried at the lower of this amount and fair value less costs to sell.

Where there is a subsequent decrease to fair value less costs to sell, the loss is posted to the Other Operating Expenditure line in the CIES. Depreciation is not charged on assets held for sale.

If assets no longer meet the criteria to be classified as assets held for sale, they are reclassified back to non-current assets and valued at the lower of their carrying amount before they were classified as held for sale, adjusted for depreciation, amortisation or revaluations that would have been recognised had they not been classified as held for sale, and their recoverable amount at the date of the decision not to sell. Assets that are abandoned or scrapped are not reclassified as assets held for sale.

When an asset is disposed of or decommissioned, the carrying amount of the asset in the Balance Sheet is written off to the Other Operating Expenditure line in the CIES as part of the gain or loss on disposal. Receipts from disposals (if any) are credited to the same line in the CIES also as part of the gain or loss on disposal (i.e. netted off against the carrying value of the asset at the time of disposal). Amounts received for a disposal in excess of £10,000 are categorised as capital receipts.

The written-off value of disposals is not a charge against council tax, as the cost of non-current assets is fully provided for under separate arrangements for capital financing.

16. Provisions, Contingent Liabilities and Contingent Assets

Provisions are made when an event has taken place that gives the CFA a legal or constructive obligation that probably requires settlement by a transfer of economic benefits or service potential, and a reliable estimate can be made of the amount of the obligation.

Provisions are charged as an expense to the appropriate service line in the CIES when the CFA has an obligation, and are measured at the best estimate at the balance sheet date of the expenditure required to settle the obligation, taking into account relevant risks and uncertainties.

A contingent liability arises where an event has taken place that gives the authority a possible obligation whose existence will only be confirmed by the occurrence or otherwise of uncertain future events not wholly within the control of the authority.

A contingent asset arises where an event has taken place that gives the authority a possible asset whose existence will only be confirmed by the occurrence or otherwise of uncertain future events not wholly within the control of the authority.

Both contingent assets & liabilities are not recognised in the Balance Sheet but disclosed in a note to the accounts.

17. Reserves

The CFA sets aside specific amounts as reserves for future policy purposes or to cover contingencies. Reserves are created by appropriating amounts out of the General Fund Balance.

Certain unusable reserves are kept to manage the accounting processes for non-current assets, financial instruments, local taxation, retirement and employee benefits and do not represent usable resources for the CFA – these reserves are explained in note 24.

Note 2 Expenditure and Funding Analysis

The expenditure and funding analysis shows how annual expenditure is used and funded from resources (government grants, rents, council tax and business rates) by the CFA in comparison with those resources consumed or earned in accordance with generally accepted accounting practices. Income and expenditure accounted for under generally accepted accounting practices are presented more fully in the Comprehensive Income and Expenditure Statement.

2022/23	Net Expenditure Charged to the General Fund Balance	Adjustments Between Accounting & Funding Basis	Net Expenditure on the Comprehensive Income & Expenditure Statement
	£000	£000	£000
Fire Authority	39,079	3,661	42,740
Net Cost of Services	39,079	3,661	42,740
Other Operating Expenditure	-	(135)	(135)
Financing and Investment Income and Expenditure	822	12,911	13,733
Taxation and Non-Specific Grant Income	(40,241)	(8,078)	(48,319)
(Surplus) or Deficit on Provision of Services	(340)	8,359	8,019

Movement in Balances	Usable Reserves
Opening Balance	(22,154)
Surplus or Deficit in the Year	(340)
Closing Balance	(22,494)

2021/22	Net Expenditure Charged to the General Fund Balance	Adjustments Between Accounting & Funding Basis	Net Expenditure on the Comprehensive Income & Expenditure Statement
	£000	£000	£000
Fire Authority	34,348	5,909	40,257
Net Cost of Services	34,348	5,909	40,257
Other Operating Expenditure	-	(110)	(110)
Financing and Investment Income and Expenditure	1,345	9,563	10,908
Taxation and Non-Specific Grant Income	(36,018)	(11,696)	(47,714)
(Surplus) or Deficit on Provision of Services	(325)	3,666	3,341

Movement in Balances	Usable Reserves
Opening Balance	(21,829)
Surplus or Deficit in the Year	(325)
Closing Balance	(22,154)

Note 3 Accounting Standards Issued But Not Yet Adopted

Under the Code of Practice on Local Authority Accounting in the United Kingdom 2022/23 (the Code), the Council is required to disclose information setting out the impact of an accounting change required by a new accounting standard that has been issued but not yet adopted by the Code.

At the balance sheet date, the following new standards and amendments to existing standards have been published but not yet adopted by the Code of Practice of Local Authority Accounting in the United Kingdom:

• IAS 8 (Accounting Estimates) - amendment to the definitions of accounting estimates.

• IAS 1 (Accounting Policies) - amendments seeks to improve the information provided about long term debt through disclosures in the notes to the accounts.

• **IAS 12 (Income Taxes)** - the amendment places a requirement to recognise deferred tax on particular transactions that, on initial recognition , give rise to equal amounts of taxable and deductible temporary differences.

These changes are not envisaged to have a significant affect on our accounts when implemented from 1st April 2023.

Note 4 Critical Judgements in Applying Accounting Policies

In applying the accounting policies set out in Note 1 of this Statement of Accounts, the CFA has had to make certain judgements about complex transactions and/or those involving uncertainty about future events.

The critical judgements made in the Statement of Accounts are:

a) Accounts prepared on a going concern basis

These accounts have been prepared on a going concern basis. The concept of a going concern assumes that an organisation, its functions and service will continue in operational existence for the foreseeable future. However, there is a high degree of uncertainty about future funding levels for local government and the future economic outlook. The CFA's management has used its judgement and determined that its financial strategy is robust and that this is not yet sufficient to affect the assumptions underpinning the strategy and the authority will continue as a going concern.

b) Forge Health

The relationship with Forge Health Limited is treated as a wholly owned subsidiary in accordance with the Code of Practice on Local Authority Accounting in the United Kingdom 2022/23. As the interests are not considered material, group accounts are not presented.

Note 5 Assumptions Made about the Future and Other Major Sources of Estimation Uncertainty

The Statement of Accounts contains estimated figures that are based on assumptions made by the CFA about the future or that are otherwise uncertain.

Estimates are made taking into account historical experience, current trends and other relevant factors. However, because balances cannot be determined with certainty, actual results could be materially different from the assumptions and estimates.

The items in the CFA's Balance Sheet at 31st March 2023 for which there is a significant risk of material adjustment in the forthcoming financial year are as follows:

Item	Uncertainties	Effect if Actual Results Differ from Assumptions
Pensions Liability	Estimation of the net liability to pay pensions depends on a number of complex judgements by the actuary relating to the discount rate used, the rate at which salaries are projected to increase, changes in retirement rates, mortality rates and expected returns on pension fund assets. On behalf of the CFA, the Local Government Pension Scheme employs the Actuary, Hymans Robertson, and the Firefighter's Pension Schemes are valued by Government Actuary's Department (GAD). These actuaries provide expert advice on assumptions to be applied.	The effects in the net pensions liability of changes in the individual assumptions can be measured. For instance a 0.5% increase in the discount rate assumption would result in an increase in the pension liability £28,620K (£3,620K LGPS and £25,000K Firefighters schemes). However, the assumptions interact in complex ways.

Note 6 Material Items of Income and Expense

There are no material items of income and expenditure other than those disclosed elsewhere in these statements.

Note 7 Events After the Balance Sheet Date

There were no significant events at the time of publishing these accounts.

Note 8 Note to the Expenditure and Funding Analysis

The following tables provide reconciliations between the main adjustments to Net Expenditure Chargeable to the General Fund balance to arrive at the amounts in the Comprehensive Income and Expenditure Statement.

	Adjustments Between Accounting & Funding Basis					
2022/23	Net Expenditure on the Comprehensive Income & Expenditure Statement	Adjustments for Capital Purposes	Adjustments for Defined Benefit Pensions	Other Adjustments	Total	Net Expenditure Charged to the General Fund Balance
	£000	£000	£000	£000	£000	£000
Combined Fire Authority	42,740	537	(4,217)	19	(3,661)	39,079
Cost of Services	42,740	537	(4,217)	19	(3,661)	39,079
Other Operating Expenditure	(135)	135	-	-	135	-
Financing and Investment Income and Expenditure	13,733	698	(13,609)	-	(12,911)	822
Taxation and Non-Specific Grant Income	(48,319)	-	8,532	(454)	8,078	(40,241)
(Surplus) or Deficit on Provision of Services	8,019	1,370	(9,294)	(435)	(8,359)	(340)

	Adjustments Between Accounting & Funding Basis					
2021/22	Net Expenditure on the Comprehensive Income & Expenditure Statement	Adjustments for Capital Purposes	Adjustments for Defined Benefit Pensions	Other Adjustments	Total	Net Expenditure Charged to the General Fund Balance
	£000	£000	£000	£000	£000	£000
Combined Fire Authority	40,257	1,100	(7,057)	48	(5,909)	34,348
Cost of Services	40,257	1,100	(7,057)	48	(5,909)	34,348
Other Operating Expenditure	(110)	110	-	-	110	-
Financing and Investment Income and Expenditure	10,908	824	(10,387)	-	(9,563)	1,345
Taxation and Non-Specific Grant Income	(47,714)	-	9,066	2,630	11,696	(36,018)
(Surplus) or Deficit on Provision of Services	3,341	2,034	(8,378)	2,678	(3,666)	(325)

Note 8 Note to the Expenditure and Funding Analysis (continued)

Adjustments for Capital Purposes

This column adds depreciation, impairment and revaluation gains and losses into the services line, and for:

- Other Operating Expenditure adjusts for capital disposals with a transfer of income on disposal of assets and the amounts written off for those assets.
- Financing and Investment Income and Expenditure – the statutory charges for capital financing i.e. Minimum Revenue Provision and other revenue contributions are deducted from other income and expenditure as these are not chargeable under generally accepted accounting practices.
- Taxation and Non-specific Grant Income and Expenditure – capital grants are adjusted for income not chargeable under generally accepted accounting practices. Revenue grants are adjusted from those receivable in the year to those receivable without conditions or for which conditions were satisfied throughout the year. The Taxation and Non-Specific Grant Income and expenditure line is credited with capital grants receivable in the year without conditions or for which conditions are satisfied in the year.

Net Change for Pensions Adjustments

This column adds in depreciation and impairment and revaluation gains and losses in the services line, and:

- For services this represents the removal of the employer pension contributions made by the authority as allowed by statute and the replacement with current service costs and past service costs.
- For Financing and investment income and expenditure - the net interest on the defined benefit liability is charged to the CIES.

Other Adjustments

Other differences between amounts debited/ credited to the CIES and amounts payable/ receivable to be recognised under statute:

- For Financing and investment income and expenditure - the other differences column recognises adjustments to the General Fund for the timing differences for premiums and discounts.
- The charge under Taxation and non-specific grant income and expenditure represents the difference between what is chargeable under statutory regulations for council tax and NDR that was projected to be received at the start of the year and the income recognised under generally accepted accounting practices in the Code. This is a timing difference as any difference will be brought forward in future

Surpluses or Deficits on the Collection Fund.

Note 9 Adjustments between Accounting Basis and Funding Basis under Regulations

This note details the adjustments that are made to the total comprehensive income and expenditure recognised by the CFA in the year in accordance with proper accounting practice to the resources that are specified by statutory provisions as being available to the CFA to meet future capital and revenue expenditure.

General Fund Balance

The General Fund is the statutory fund into which all the receipts of an authority are required to be paid and out of which all liabilities of the authority are to be met, except to the extent that statutory rules might provide otherwise.

These rules can also specify the financial year in which liabilities and payments should impact on the General Fund Balance, which is not necessarily in accordance with proper accounting practice. The General Fund Balance therefore summarises the resources that the CFA is statutorily empowered to spend on its services or on capital investment (or the deficit of resources that the CFA is required to recover) at the end of the financial year.

	20	22/23
Adjustment	General Fund Balance	Movement in Unusable Reserves
	£000	£000
Adjustments primarily involving the Capital Adjustme Reversal of items debited or credited to the Comprehensive Income a		Account:
Charges for depreciation, impairment and amortisation of non-current assets	(2,389)	2,389
Revaluation losses on Property Plant and Equipment	288	(288)
Amounts of non-current assets written off on disposal or sale as part of the gain/loss on disposal to the Comprehensive Income and Expenditure Statement	(25)	25
Use of the Capital Receipts Reserve to finance new capital expenditure	160	(160)
Insertion of items not debited or credited to the Comprehensive Income	and Expenditu	re Account:
Statutory provision for the financing of capital investment	698	(698)
Capital expenditure charged against the General Fund balance	2,638	(2,638)
Adjustments primarily involving the Capital Receipt	s Reserve:	
Transfer of cash sale proceeds credited as part of the gain/loss on disposal to the Comprehensive Income and Expenditure Statement	(160)	160
Use of the Capital Receipts Reserve to finance new capital expenditure	160	(160)

	2022/23		
Adjustment Continued	General Fund Balance	Movement ir Unusable Reserves	
-	£000	£000	
Adjustments primarily involving the Pensions Re	serve:		
Reversal of items relating to retirement benefits debited or credited to the Comprehensive Income and Expenditure Statement	(23,352)	23,352	
Employer's pensions contributions and direct payments to pensioners payable in the year	14,058	(14,058)	
Adjustment primarily involving the Accumulated Absen	ces Account:		
Amount by which officer remuneration charged to the Comprehensive Income and Expenditure Statement on an accruals basis is different from remuneration chargeable in the year in accordance with statutory requirements	19	(19)	
Adjustment primarily involving the Collection Fund Adjustion	tment Accour	nt:	
Amount by which Council Tax and NDR income credited to the Comprehensive Income and Expenditure Statement is different from Council Tax and NDR income calculated for the year in accordance with statutory requirements	(454)	454	
Total Adjustments	(8,359)	8,359	

	20)21/22
Adjustment	General Fund Balance	Movement in Unusable Reserves
	£000	£000
Adjustments primarily involving the Capital Adjustme	ent Account:	
Reversal of items debited or credited to the Comprehensive Income a	ind Expenditure	Account:
Charges for depreciation, impairment and amortisation of non-current assets	(2,164)	2,164
Revaluation losses on Property Plant and Equipment Capital grants and contributions applied	1,108	(1,108)
Amounts of non-current assets written off on disposal or sale as part of the gain/loss on disposal to the Comprehensive Income and Expenditure Statement		
Use of the Capital Receipts Reserve to finance new capital expenditure	110	(110)
Insertion of items not debited or credited to the Comprehensive Income	and Expenditu	re Account:
Statutory provision for the financing of capital investment	824	(824)
Capital expenditure charged against the General Fund balance	2,156	(2,156)
Adjustments primarily involving the Capital Receipt	s Reserve:	
Transfer of cash sale proceeds credited as part of the gain/loss on disposal to the Comprehensive Income and Expenditure Statement	(110)	110
Use of the Capital Receipts Reserve to finance new capital expenditure	110	(110)

Note 9 Adjustments between Accounting Basis and Funding Basis under Regulations (continued)

	20)21/22
Adjustment Continued	General Fund Balance	Movement in Unusable Reserves
	£000	£000
Adjustments primarily involving the Pensions Reserve:		
Reversal of items relating to retirement benefits debited or credited to the Comprehensive Income and Expenditure Statement	(22,641)	22,641
Employer's pensions contributions and direct payments to pensioners payable in the year	14,263	(14,263)
Adjustment primarily involving the Accumulated Absences Account:		
Amount by which officer remuneration charged to the Comprehensive Income and Expenditure Statement on an accruals basis is different from remuneration chargeable in the year in accordance with statutory requirements	48	(48)
Adjustment primarily involving the Collection Fund Adjustment Account:		
Amount by which Council Tax and NDR income credited to the Comprehensive Income and Expenditure Statement is different from Council Tax and NDR income calculated for the year in accordance with statutory requirements	2,630	(2,630)
Total Adjustments	(3,666)	3,666

Note 10 Movement in Earmarked Reserves

This note sets out the amounts set aside from the General Fund in earmarked reserves to provide financing for future expenditure plans. Additional information on the earmarked reserves can be found in the authority's outturn report.

2022/23	Balance at 31st March 2022	Transfers In 2022/23	Transfers Out 2022/23	Balance at 31st March 2023
	£000	£000	£000	£000
Capital Fund Reserve	(7,605)	(1,570)	2,567	(6,608)
Estates Strategy Reserve	(6,347)	(3,067)	830	(8,584)
Recruitment Over - Establishment Reserve	(400)	-	6	(394)
Budget Strategy & Covid 19 Reserve	(2,732)	(763)	1,355	(2,140)
Grenfell Reserve	(400)	(290)	287	(403)
ESN Infrastructure Reserve	(920)	(45)	8	(957)
Covid 19 - Deficit Reserve	(763)	-	763	-
Total Earmarked Reserves	(19,167)	(5,735)	5,816	(19,086)

2021/22	31st March 2021	Transfers In 2021/22	Transfers Out 2021/22	Balance at 31st March 2022
	£000	£000	£000	£000
III Health Retirement Reserve	(153)	-	153	-
Emergency Services Mobile Communications Programme Reserve	(326)	-	326	-
Capital Fund Reserve	(6,481)	(3,296)	2,172	(7,605)
Estates Strategy Reserve	(6,026)	(321)	-	(6,347)
Recruitment Over - Establishment Reserve	(400)	-	-	(400)
Budget Strategy & Covid 19 Reserve	(2,929)	(1,203)	1,400	(2,732)
Grenfell Reserve	(319)	(305)	224	(400)
ESN Infrastructure Reserve	(986)	-	66	(920)
Covid 19 - Deficit Reserve	(1,622)	(573)	1,432	(763)
Total Earmarked Reserves	(19,242)	(5,698)	5,773	(19,167)

Note 11 Other Operating Expenditure

	2021/22	2022/23
	£000	£000
Total (gains)/losses on the disposal of non-current assets	(110)	(135)
Total	(110)	(135)

Note 12 Financing and Investment Income & Expenditure

	2021/22	2022/23
	£000	£000
Interest payable and similar charges	552	509
Net interest on the defined benefit liability	10,387	13,609
Interest receivable	(31)	(385)
Total	10,908	13,733

Note 13 Taxation and Non-Specific Grant Income & Expenditure

	2021/22	2022/23
	£000	£000
Council Tax income	(23,026)	(25,030)
Non domestic rates	(10,353)	(9,661)
Pensions Top Up Grant	(9,066)	(8,532)
Non-ringfenced government grants	(5,269)	(5,096)
Total	(47,714)	(48,319)

Note 14 Expenditure and Income Analysed by Nature

The CFA's expenditure and income reported in the Comprehensive Income & Expenditure Statement is analysed by nature in the table below.

	2021/22	2022/23
	£000	£000
Expenditure		
Employee Benefit Expenses	46,737	49,587
Other Services expenses	6,310	8,127
Depreciation, amortisation, impairment	2,164	2,389
Interest Payments	552	509
Total Expenditure	55,763	60,612
Income		
Fees, charges and other service income	(420)	(457)
Interest & Investment Income	(31)	(385
Income from Council Tax, non domestic rates	(33,379)	(34,691)
Government grants & contributions	(18,482)	(16,925)
Gain on the disposal of assets	(110)	(135)
Total Income	(52,422)	(52,593)
(Surplus) or Deficit on Provision of Services	3,341	8,019

Note 15 Property, Plant and Equipment - Movement on Balances in 2022/23

Depreciation

The following useful lives have been used in the calculation of depreciation:

- Land and Buildings - 5-65 years

- Vehicles, Plant, Furniture and Equipment - 5-15 years

Asset remaining lives have been reviewed and no alterations have been considered necessary for these accounts.

Capital Commitments

As at 31st March 2023 a total amount of \pounds 1,229k was contracted relating to the purchase of 4 new appliances. These commitments will be paid in 2023/24.

Valuation

Assets included in the Balance Sheet at current value are revalued annually. The latest valuation exercise was carried out by Cameron Butler BLE (Hons) MRICS of FHP Property Consultants. The asset values used in the accounts are based on a certificate issued by FHP Property Consultants on all properties as at the 31st March 2023.

Additions which are still under construction are included in the accounts at cost.

Movements on Balances in 2022/23	Land and Buildings	Vehicles, Plant, Furniture & Equipment	Assets Under Construction	Total Property, Plant and Equipment
	£000	£000	£000	£000
Cost or Valuation				
At 1st April 2022	46,087	19,587	1,007	66,681
Additions	830	1,848	46	2,724
Revaluation Increases/(Decreases) recognised in the Revaluation	1,643	-	-	1,643
Revaluation Increases/(Decreases) recognised in the Surplus/Deficit on the Provision of Services	288	-	-	288
De-recognition – disposals Transfers (to)/from In	-	(1,224) 891	- (891)	(1,224) -
As at 31st March 2023	48,848	21,102	162	70,112

Movements on Balances in 2022/23	Land and Buildings	Vehicles, Plant, Furniture & Equipment	Assets Under Construction	Total Property, Plant and Equipment
	£000	£000	£000	£000
Accumulated Depreciation & Impairment				
At 1st April 2022	32	13,551	-	13,583
Depreciation written out to the Revaluation Reserve	(980)			(980)
Depreciation Charge	1,101	1,263		2,364
De-recognition – disposals		(1,198)		(1,198)
De-recognition – other Assets reclassified to/(from) Held for Sale				-
As at 31st March 2023	153	13,616	-	13,769
Net Book Value as at 31st March 2023	48,695	7,486	162	56,343
As at 1st April 2022	46,055	6,036	1,007	53,098

Note 15 Property, Plant and Equipment - Movement on Balances in 2021/22

Movements on Balances in 2021/22	Land & Buildings	Vehicles, Plant, Furniture and Equipment	Restated Assets Under Construction	Restated Total Property, Plant & Equipment
	£000	£000	£000	£000
Cost or Valuation				
At 1st April 2021	43,596	23,303	699	67,598
Additions	199	1,089	952	2,240
Revaluation Increases/(Decreases) recognised in the Revaluation Reserve	1,184	-	-	1,184
Revaluation Increases/(Decreases) recognised in the Surplus/Deficit on the Provision of Services	1,108	-	-	1,108
De-recognition – disposals	-	(5,449)	-	(5,449)
Transfers (to)/from In Construction	-	644	(644)	-
As at 31st March 2022	46,087	19,587	1,007	66,681

Movements on Balances in 2021/22	Land & Buildings	Vehicles, Plant, Furniture and Equipment	Restated Assets Under Construction	Restated Total Property, Plant & Equipment
	£000	£000	£000	£000
Accumulated Depreciation & Impairment				
At 1st April 2021	95	17,863	-	17,958
Depreciation written out to the Revaluation Reserve	(1,079)	-	-	(1,079)
Depreciation Charge	1,016	1,137	-	2,153
De-recognition – disposals	-	(5,449)	-	(5,449)
As at 31st March 2022	32	13,551	-	13,583
Net Book Value as at 31st March 2022	46,055	6,036	1,007	53,098
As at 1st April 2021	43,501	5,440	699	49,640

Note 16 Intangible Assets

The CFA accounts for software licences as intangible assets, to the extent that these are part of particular IT systems. The CFA's intangible assets are amortised over 5 years on a straight line basis and charged to gross expenditure.

As at the 31st March 2023 there are no contractual commitments for the acquisition of intangible assets.

	2021/22	2022/23
	£000	£000
Balance at 1st April		
Gross Carrying Amounts	1,784	1,810
Accumulated Amortisation	(1,653)	(1,664)
Net carrying amount at start of year	131	146
Additions (Purchases)	26	73
Amortisation applied in Year	(11)	(25)
Gross Carrying Amount at 31st March	1,810	1,883
Accumulated Amortisation	(1,664)	(1,689)
Net Carrying Amount at 31st March	146	194

Note 17a Financial Instruments - Classifications

A financial instrument is a contract that gives rise to a financial asset of one entity and a financial liability or equity instrument of another entity. Non-exchange transactions, such as those relating to taxes and government grants, do not give rise to financial instruments.

	Amount	Amount	
Catagory	31st March 2022	31st March 2023	Comment / Reference
Category	£000	£000	
	Short Term	Borrowing	
Amount in Balance Sheet	1,229	44	
Amounts covered in Note 17b:	1,229	44	
	Long Term	Borrowing	
Amount in Balance Sheet	11,255	11,211	
Amounts covered in Note 17b:	11,255	11,211	
	Other Long Te	rm Liabilities	
Amount in Balance Sheet	515,532	363,113	
Amounts not covered in Note 17:	439	333	
Liability related to defined benefit pension schemes	515,093	362,780	Note 37 - Defined Benefit Pensions

Note 17b Financial Instruments - Balances

The financial assets disclosed in the Balance Sheet are analysed across the following categories:

	Long	Term	Short	Term
Financial Assets	31st March 2022	31st March 2023	31st March 2022	31st March 2023
	£000	£000	£000	£000
 Cash (including bank accounts) 			14,322	15,282
Total Cash and Cash Equivalents	-	-	14,322	15,282
Loans and receivables:				
- Trade receivables	-	-	34	77
Included in Debtors	-	-	34	77
Total Financial Assets	-	-	14,356	15,359

The financial liabilities disclosed in the Balance Sheet are analysed across the following categories:

	Long	Term	Short Term		
Financial Liabilities	31st March 2022	31st March 2023	31st March 2022	31st March 2023	
Financial Liabilities	£000	£000	£000	£000	
Loans at amortised cost:					
 Principal sum borrowed 	11,137	11,137	1,000	-	
Total Borrowing	11,137	11,137	1,000	-	
Liabilities at amortised cost:					
- Finance leases	118	74	229	44	
Total Other Liabilities	118	74	229	44	
Total Borrowing & Other Liabilities	11,255	11,211	1,229	44	
Liabilities at amortised cost:					
- Trade payables	-	-	31	374	
Included in Creditors	-	-	31	374	
Total Financial Liabilities	11,255	11,211	1,260	418	

Note 17c Financial Instruments - Gains and Losses

The gains and losses recognised in the Comprehensive Income and Expenditure Statement in relation to financial instruments consist of the following items:

	Financial Liabilities	Financial Assets		
	Amortised Cost	Loans & Receivables	2022/23 Total	2021/22 Total
	£000	£000	£000	£000
Interest expense	509	-	509	590
Interest payable and similar charges	509	0	509	590
Interest income		(385)	(385)	(18)
Interest and investment income	0	(385)	(385)	(18)
Net (Gain)/Loss for the Year	509	(385)	124	572

Note 17d Financial Instruments - Fair Values

Financial assets classified as available for sale and all derivative assets and liabilities are carried in the Balance Sheet at fair value. For most assets, including bonds, treasury bills and shares in money market funds, the fair value is taken from the market price.

Some of the authority's financial assets are measured at fair value on a reoccurring basis and are described below:

- Level 1 fair value is only derived from quoted prices in active markets for identical assets or liabilities, e.g. bond prices
- Level 2 fair value is calculated from inputs other than quoted prices that are observable for the asset or liability, e.g. interest rates or yields for similar instruments
- Level 3 fair value is determined using unobservable inputs, e.g. non-market data such as cash flow forecasts or estimated creditworthiness

The table shows the amounts held at 31st March 2023 and the fair value reported in the 2022/23 accounts.

	31st March 2022		31st Marc	ch 2023	
	Balance Fa		Balance	Fair	
	Sheet	Value	Sheet	Value	
	£000	£000	£000	£000	
Assets for which fair value is not disclosed *	15,748	-	16,685	-	
Total Financial Assets	15,748	-	16,685	-	
Long-term investments					
Short-term debtors	1,426	-	1,403	-	
Cash and cash equivalents	14,322	-	15,282	-	
Total Financial Assets	15,748	-	16,685	-	

*The fair value of short-term financial assets including trade receivables is assumed to be approximate to the carrying amount.

	31st March	31st March 2022		ch 2023	
	Balance Fair		Balance	Fair	
	Sheet	Value	Sheet	Value	
	£000	£000	£000	£000	
Financial liabilities held at fair value:					
Financial liabilities held at amortised cost:					
Long-term loans from PWLB	12,137	14,310	11,137	11,111	
Lease payables	347	347	118	118	
Total	12,484	14,657	11,255	11,229	
Liabilities for which fair value is not disclosed*	516,649	-	364,811	-	
Total Financial Liabilities	529,133	14,657	376,066	11,229	
Recorded on balance sheet as:					
Short-term creditors	1,556	-	2,031	-	
Short-term borrowing	1,229	-	44	-	
Long-term borrowing	11,255	-	11,211	-	
Other long-term liabilities	515,093	-	362,780	-	
Total Financial Liabilities	529,133	-	376,066	-	

*The fair value of short-term financial liabilities including trade payables is assumed to be approximate to the carrying amount.

Note 18 Inventories

The value of inventories as at 31st March:

	Balance at	Balance at	
	31st March 2022	31st March 2023	
	£000	£000	
Operational equipment	192	285	
Vehicle Parts	75	137	
Other	47	67	
Total	314	489	

Note 19 Debtors

Short-Term Debtors

The value of short-term debtors as at 31^{st} March:

	Balance at 31st March 2022	Balance at 31st March 2023	
	£000	£000	
Central Government bodies	4,398	3,623	
Other Local Authorities	3,025	2,966	
All Other	950	921	
Total	8,373	7,510	

Note 20 Cash and Cash Equivalents

The value of cash and cash equivalents as at 31st March:

	Balance at	Balance at
	31st March 2022	31st March 2023
	£000	£000
Cash held by the CFA	13	24
Bank current accounts	20	20
Short-term investments	14,289	15,238
Total Cash and Cash Equivalents	14,322	15,282

Note 21 Creditors

The value of creditors as at 31 st March:		Balance at 31st March 2022	Balance at 31st March 2023
		£000	£000
	Central Government bodies	505	513
	Other Local Authorities	1,630	2,106
	All Other	1,253	1,748
	Total	3,388	4,367

Note 22 Provisions

The table below provides a list of provisions made by the authority at the end of the financial year:

Payment of Insurance Claims

The CFA holds an insurance provision for claims in progress. Timing of payment of these claims is difficult to predict as they may be subject to legal process. The amounts put aside are decided upon by reviewing the current level of claims and assessing the likelihood of their success. There are currently no material unfunded risks.

Pay Award

A provision has been established in respect of the uncertainty surrounding the Chief & Assistant Fire Officers pay awards. An offer of 4% for 2022/23 & 3.5% for 2023/24 has been made but not yet agreed. A provision has been made based on this offer as this is the minimum the pay award is likely to be.

Business Rate appeals

A provision is also made for the CFA's share of any defaults on business rates. This is calculated by the Authorities.

	Insurance	Pay Award	Short Term Total	Business Rate Appeals	Long Term Total
	£000	£000	£000	£000	£000
Balance at 1st April 2021	65	-	65	530	530
2021/22 Provisions/(Reductions) Amounts used in 2021/22	(39)	-	(39) -	(91)	(91) -
Balance at 1st April 2022	26	-	26	439	439
2022/23 Provisions/(Reductions) Amounts used in 2022/23	-	24 -	24 -	(106) -	(106) -
Balance at 31st March 2023	26	24	50	333	333

Note 23 Usable Reserves

Movements in the CFA's usable reserves are detailed in the table below, which indicates the statement or note that provides further detail.

	Opening Balance	Movement	Closing Balance	Supporting Note
	£000	£000	£000	
General Fund	(2,987)	(421)	(3,408)	MIRS
Earmarked Reserves	(19,167)	81	(19,086)	Note 10
Total Usable Reserves	(22,154)	(340)	(22,494)	

Note 24a Unusable Reserves

Unusable reserves contain items that illustrate the difference between the Authority's financial position under accounting standards (the "accounting basis") and the amount charged to the taxpayer for the year (the "funding basis"

	31st March 2022	31st March 2023
	£000	£000
Revaluation Reserve	(13,392)	(15,650)
Capital Adjustment Account	(23,870)	(25,604)
Pensions Reserve	515,093	362,780
Collection Fund Adjustment Account	(783)	(329)
Accumulated Absences Account	283	264
Total Unusable Reserves	477,331	321,461

Revaluation Reserve

The Revaluation Reserve contains the gains made by the CFA arising from increases in the value of its property, plant and equipment. The balance is reduced when assets with accumulated gains are:

- Revalued downwards or impaired and the gains are lost;
- Used in the provision of services and the gains are consumed through depreciation; or
- Disposed of and the gains are realised.

The reserve contains only revaluation gains accumulated since 1st April 2007, the date that the reserve was created with a balance of zero. Accumulated gains arising before that date are consolidated into the balance on the Capital Adjustment Account.

	2021/22	2022/23
	£000	£000
Balance at 1st April	(11,448)	(13,392)
Upward revaluation of assets	(2,300)	(2,641)
Downward revaluation of assets and impairment losses not charged to the (Surplus)/Deficit on the Provision of Services	37	19
(Surplus) or deficit on revaluation of non-current assets not posted to the Surplus or Deficit on the Provision of Services	(2,263)	(2,622)
Difference between fair value depreciation and historical cost depreciation	319	364
Balance at 31st March	(13,392)	(15,650)

Capital Adjustment Account

The Capital Adjustment Account absorbs the timing differences arising from the different arrangements for accounting for the consumption of non-current assets and for financing the acquisition, construction or additions to those assets under statutory provisions. The account is debited with the cost of acquisition, construction or subsequent costs as depreciation, impairment losses and amortisations are charged to the CIES (with reconciling postings from the Revaluation Reserve to convert fair value figures to a historical cost basis). The Account is credited with the amounts set aside by the CFA as finance for the costs of acquisition, construction and subsequent costs.

The account also contains revaluation gains accumulated on Property Plant and Equipment before the 1st April 2007, the date that the Revaluation Reserve was created to hold such gains.

This account represents amounts set aside from revenue resources or capital receipts, which have been used to finance expenditure on non-current assets, or for the repayment of external loans and other capital financing transactions. The table below provides details of the source of all the transactions posted to the account.

	2021/22	2022/23
	£000	£000
Balance at 1st April	(21,517)	(23,870)
Reversal of items relating to capital expenditure debited or credited to t and Expenditure Statement:	he Comprehen	sive Income
Charges for depreciation & impairment	2,153	2,364
Revaluation losses on Property, Plant and Equipment	(1,108)	(288)
Amortisation of intangible assets	11	25
Amounts of non-current assets written off on disposal or sale as part of the (gain)/loss on disposal to the Income and Expenditure Statement	-	25
Adjusting amounts written out of the Revaluation Reserve Net written out amount of the cost of non-current assets consumed in the year Capital financing applied in the year:	(20,461) (319) (20,780)	(21,744) (364) (22,108)
	(110)	(160)
Use of the Capital Receipts Reserve to finance new capital expenditure Statutory provision for the financing of capital investment charged against	(110)	(160)
the General Fund	(824)	(698)
Capital expenditure charged against the General Fund	(2,156)	(2,638)
Balance at 31st March	(23,870)	(25,604)

Pensions Reserve

The Pensions Reserve absorbs the timing differences arising from the different arrangements for accounting for post-employment benefits and for funding benefits in accordance with statutory provisions.

The CFA accounts for post-employment benefits in the CIES as the benefits are earned by employees accruing years of service, updating the liabilities recognised to reflect inflation, changing assumptions and investment returns on any resources set aside to meet the costs. However, statutory arrangements require benefits earned to be financed as the CFA makes employer's contributions to pension funds or eventually pays any pensions for which it is directly responsible. The debit balance on the Pensions Reserve therefore shows a substantial shortfall in the benefits earned by past and current employees and the resources the CFA has set aside to meet them.

The statutory arrangements will ensure that funding will have been set aside by the time the benefits come to be paid.

	2021/22	2022/23
	£000	£000
Balance at 1st April	520,543	515,093
Remeasurement of the Net Defined Benefit Liability	(13,828)	(161,607)
Reversal of items relating to retirement benefits debited or credited to the Surplus or Deficit on the Provision of Services in the Comprehensive Income and Expenditure Statement	22,641	23,352
Employer's pensions contributions and direct payments to pensioners payable in the year	(14,263)	(14,058)
Balance at 31st March	515,093	362,780

Collection Fund Adjustment Account

The Collection Fund Adjustment Account manages the differences arising from the recognition of council tax and non-domestic rates (NDR) income in the CIES as it falls due from council tax payers and business rates payers compared with the statutory arrangements for paying across amounts to the General Fund from the Collection Fund.

	2021/22	2022/23
	£000	£000
Balance at 1st April	1,847	(783)
Amount by which council tax income credited to the Comprehensive Income and Expenditure Statement is different from council tax income calculated for the year in accordance with statutory requirements	(2,630)	454
Balance at 31st March	(783)	(329)

	2021/22	2022/23
	£000	£000
Balance at 1st April	331	283
Amount by which officer remuneration charged to the Comprehensive Income and Expenditure Statement on an accruals basis is different from remuneration chargeable in the year in accordance with statutory requirements	(48)	(19)
Balance at 31st March	283	264

Accumulated Absences Account

The Accumulated Absences Account absorbs the differences that would otherwise arise on the General Fund Balance from accruing for compensated absences earned but not taken in the year, e.g. annual leave entitlement carried forward as at the 31st March. Statutory arrangements require that the impact on the General Fund Balance is neutralised by transfers to or from the Account.

Note 25 Cash Flow Statement - Operating Activities

	2021/22	2022/23
	£000	£000
Interest received	(31)	(385)
Interest paid	552	509
Net interest	521	124
The surplus on the provision of services has been adjusted for the following non-cash m	ovements:	
	2021/22	2022/23
	£000	£000
Depreciation	(2,153)	(2,364)
Downward revaluations, impairment losses and reversal of prior year impairments	1,108	288
Amortisation	(11)	(25)
(Increase) / decrease in creditors	1,556	(979)
Increase / (decrease) in debtors	(347)	(863)
(Increase) / decrease in provisions	130	82
Increase / (decrease) in inventories	(88)	175
Movement in pension liability	(8,378)	(9,294)
Carrying amount of non-current assets, sold or de-recognised	-	(25)
Adjustments to net surplus deficit on the provisions of services for non cash movements Items classified elsewhere in the statement	(8,183)	(13,005)

Note 26 Cash Flow Statement Investment Activities

	2021/22	2022/23
	£000	£000
Purchase of property, plant and equipment and intangible assets	2,266	2,797
Proceeds from sale of property, plant and equipment and intangible assets	(110)	(160)
Net Cash Flows from Investing Activities	2,156	2,637

Note 27 Cash Flow Statement Financing Activities

	2021/22	2022/23
	£000	£000
Repayments of short and long-term borrowing	1,431	1,229
Other payments for financing activities	110	160
Net Cash Flows from Financing Activities	1,541	1,389

Note 28 Trading Operations

Forge Health

The CFA operates a trading company named Forge Health Limited as a wholly owned subsidiary. Its main activity is the provision of occupational health services to the private and public sectors. The Company employs no (for which it pays a fee) and independent contractors to deliver its services. There are no non-current or intangible assets owned by the Company for the year ending 31st March 2023.

For the year 2022/23, Forge Health Limited reported turnover of £149k and a post tax loss of £24k (turnover of £137k and post tax loss of £7k in 2021/22). As in 2021/22, no dividends were proposed or paid.

The accounts of the Company are completed on the same financial year basis as the CFA and accounting policies are aligned. The accounts of the Company are not yet available. It is considered that the interests in Forge Health members of staff but instead uses the CFA's staff Limited are not material therefore group accounts are not presented.

> Following a decision to cease operating the company, only pre-existing trading commitments were met in the latter part of 2022/23. The company will be wound up in 2023/24.

	2021/22			2022/23		
	Turnover	Expenditure	(Surplus)/ Deficit	Turnover	Expenditure	(Surplus)/ Deficit
	£000	£000	£000	£000	£000	£000
Forge Health	(137)	144	7	(149)	173	24
Total	(137)	144	7	(149)	173	24

Note 29 Members' Allowances

The CFA paid the following amounts to members of the CFA during the year:

	2021/22	2022/23
	£000	£000
Basic Allowance Payments	57	57
Special Responsibility Payments	19	19
General Expense Payments	-	-
Total	76	76

This note comprises two parts. The first discloses the remuneration of the CFA's most senior officers. The second part discloses the total number of 'higher paid' CFA officers whose remuneration exceeded £50k during 2022/23, shown in bands and excluding those senior officers in the first part.

Part 1 - Senior Employees' Remuneration

The table shows the amounts paid to the holders of senior posts in 2022/23 with comparative data from 2021/22 where applicable.

Senior employees are defined as certain statutory chief officer posts, those earning over £150k per annum and those earning less than this sum but reporting directly to the Chief Fire and Rescue Officer. There are two such officers, in 2022/23, which represents no change from 2021/22.

Remuneration in this table (as defined in statutory regulations) includes salary, fees/ allowances, employer's pension contributions, taxable benefits and any compensation for loss of office.

Post	Financial Year	Salary, Fees and Allowances	Pension Contributions	Total
		£000	£000	£000
Chief Fire Officer	2022/23	137	40	177
Chief File Officer	2021/22	138	38	176
Assistant Chief Fire and Rescue Officer -	2022/23	110	32	142
Service Delivery	2021/22	110	28	138
Assistant Chief Fire and Rescue Officer -	2022/23	85	17	102
Service Support (Note 1)	2021/22	46	10	56
Assistant Chief Fire and Rescue Officer -	2022/23	30	6	36
Service Support (Note 2)	2021/22	-	-	-

Notes:

- 1) The Assistant CFO Service Support started on 1st November 2021 and left the role on 31st December 2022
- 2) The New Assistant CFO Service Support started on 12th December 2022

Part 2 - Higher Paid Employees

The number of other CFA employees receiving more than £50,000 remuneration for the year is shown in the table to the right. In line with the relevant regulations, the table excludes the senior officers listed in the previous table.

It should be noted that the definition of remuneration in this table differs from that in the previous table (in line with regulations) as it excludes employer's pension contributions.

The table includes compensation for loss of office, so employees who left in the year may appear in a higher band than the equivalent role would appear in based on a normal year's salary. Equally, some posts would not be included in the table based on a normal year's salary, but are included because of payments for compensation for loss of office.

The threshold for inclusion in this report is defined in regulations and remains static at £50k annually. Salaries paid to staff include annual pay increases as and when these are awarded, increasing the scope of the report over time.

Leicestershire Fire and Rescue Service buy in the services of the Chief Financial Officer and the Monitoring Officer from neighbouring authorities. These roles are recharged to the Authority.

Remuneration Band	Number of Employees				
£	2021/22 2022/2				
50,000-54,999	27	35			
55,000-59,999	32	26			
60,000-64,999	12	17			
65,000-69,999	4	12			
70,000-74,999	-	3			
75,000-79,999	1	1			
80,000-84,999	2 1				
85,000-89,999	- 1				
Total	78	96			

Note 31 External Audit Costs

The CFA has incurred the following costs in relation to the audit of the Statement of Accounts, certification of grant claims and statutory inspections and to non-audit services provided by the CFA's external auditors:

	2021/22	2022/23
	£000	£000
Fees payable with regard to external audit services carried out by the appointed auditor for the year	35	39
	35	39

Note 32 Grant Income

The CFA credited the following grants to the CIES:

Revenue grants recognised in the year

	2021/22	2022/23
	£000	£000
Credited to Cost of Services		
Fire Pensions Grant	1,795	1,795
ESN Infrastructure Grant	-	31
New Dimensions Grant	851	851
Grenfell Grants	305	262
Firelink Grant	310	267
Other Grants	65	90
Total Credited to Cost of Services	3,326	3,296
Credited to Taxation & Non-Specific Grant Income		
Revenue Support Grant	4,342	4,475
Services Grant	-	621
Covid 19 Grant	72	-
Covid 19 Collection Fund Compensation Grants	854	-
Total Credited to Taxation & Non-Specific Grant Income	5,268	5,096
Total Recognised in Year	8,594	8,392

Note 33 Related Parties

The CFA is required to disclose material transactions with related parties - bodies or individuals that have the potential to control, or to be controlled or influenced by the CFA. Disclosures of these transactions assesses the extent to which the CFA might have been constrained in its ability to operate independently or might have secured the ability to limit another party's ability to bargain freely with the CFA.

Central Government

The Home Office has significant influence on the general operation of the CFA - it is responsible for providing the statutory framework within which the CFA operates, provides a large proportion of its funding in the form of grants and prescribes the terms of many of the transactions that the CFA has with other parties (e.g. council tax). Grant funding received from central government is shown within Note 32 to the accounts.

Members

Members of the CFA have direct control over the CFA's financial and operating policies. The total of members' allowances paid in 2022/23 is shown in note 29. During 2022/23, no works and services were commissioned from companies in which members declared an interest.

Officers

Officers of the CFA have significant influence over the CFA's financial and operating policies. During 2022/23, no works and services were commissioned from companies in which officers declared an interest.

Entities Controlled or Significantly Influenced by the CFA

Forge Health Limited

The CFA has control of Forge Health Limited, a wholly owned subsidiary. No dividend is due for 2022/23.

Fire and Rescue Indemnity Company Limited

Thirteen fire and rescue authorities, including Leicestershire, are members of the Fire and Rescue Indemnity Company Limited (FRIC). The CFA's risk protection arrangements are provided through the pooled funds of the company. Payments amounting to £380k were paid to FRIC in 2022/23 (£401k in 2021/22).

Note 34 Capital Expenditure and Capital Financing

The CFA had an opening capital financing requirement of £15,981k at the 1st April 2022 and a closing capital financing requirement of £15,282k at the 31st March 2023.

Details of capital expenditure incurred during the year and how it was financed shown in the table.

This includes property, plant and equipment and intangible assets (Notes 15 and 16).

		2021/22	2022/23
		£000	£000
Dpening Capital Financing Requirement		16,805	15,981
Capital Investment			
Land and Buildings		199	830
Vehicles, Plant and Equipment		1,089	1,848
Assets In Construction		952	46
Intangibles		26	73
-	Total Capital Investment	2,266	2,797
Sources of Finance	-		
Capital Receipts		(110)	(160)
Sums set aside from revenue:			
Direct Revenue Contributions		(2,156)	(2,638)
MRP		(824)	(698)
	Total Sources of Finance	(3,090)	(3,496)
Closing Capital Financing Requirement		15,981	15,282
ncrease/(Decrease) in Capital Financing R	equirement	(824)	(699)

Note 35 Leases

CFA as Lessee

Finance Leases

Finance lease rentals paid to lessors relating to 2022/23 totalled £240k (£363k 2021/22) of which £11k was interest and £229k was principal. All finance leases relate to Vehicles, Plant and Equipment and the net book value of these assets at the 31st March 2023 is £340k.

Finance Leases

	Minimum Lea	ase Payments	Finance Lease Liabilities		
	31st March 2022	31st March 2023	31st March 2022	31st March 2023	
	£000	£000	£000	£000	
Within one year	223	42	229	44	
Within 2 to 5 years	117	71	118	74	
Total	340	113	347	118	

CFA as Lessor

Operating Leases

Operating lease rentals received relating to 2022/23 totalled £20k (£20k 2021/22). Part of Birstall HQ and Coalville station are leased to EMAS for £7k & £13k per annum respectively. Part of Coalville Station is leased to Leicestershire Police at a Peppercorn rent.

Operating Leases		
	31st March 2022	31st March 2023
	£000	£000
Within one year	20	20
Within 2 to 5 years	75	68
Later than 5 years	38	25
Total	133	113

Note 36 Termination Benefits

The CFA terminated the contracts of 3 employees in 2022/23, incurring costs of £47k. (There were no exit packages in 2021/22).

Band	Total number of exit packages by cost band	Total cost of exit 2021/22	Total number of exit packages by cost band	Total cost of exit 2022/23
£000	2021/22	£000 2022/23		£000
Compulsory				
0-20,000	-	-	1	18
Total Compulsory	-	-	1	18
Voluntary				
0-20,000	-	-	1	5
20,001 - 40,000	-	-	1	24
Total Voluntary	-	-	2	29

Note 37 Defined Benefit Pension Schemes

Participation in Pension Schemes

As part of the terms and conditions of employment of its officers and other employees, the CFA makes contributions towards the cost of post-employment benefits. Although these benefits will not actually be payable until the employees retire, the CFA has a commitment to make the payments (for those benefits) and to disclose them at the time that employees earn their future entitlement.

The two pension schemes provide members with defined benefits related to pay and service and are detailed below:

(i) Uniformed Firefighters

Employees are eligible to join the Firefighters Pension Scheme 2015. This is an unfunded scheme which means that there are no investment assets to match with the liability thus cash has to be generated to meet actual pension payments as they fall due.

(ii) Control and Support Staff

Employees, subject to certain qualifying criteria are eligible to join the LGPS administered by Leicestershire County Council. This is a funded defined benefit scheme meaning that the CFA and employees pay contributions into a fund, calculated at a level intended to balance the pension liabilities with investment assets.

Transactions Relating to Post-Employment Benefits (LGPS

The CFA recognises the cost of retirement benefits in the reported cost of services when they are earned by employees, rather than when the benefits are eventually paid as pensions.

However, the charge we are required to make in the accounts is based on the cash payable in the year, so the real cost of postemployment/retirement benefits is reversed out of the General Fund via the MIRS.

The following transactions have been made in the CIES and the general fund balance via the MIRS during the year:

Local Government Pension Scheme	2021/22	2022/23
	£000	£000
Comprehensive Income and Expenditure Statement		
Cost of Services		
Current service cost	2,274	2,12
Past service cost	-	6
Settlements and curtailments	-	
Total Service Cost	2,274	2,19
Financing and Investment Income and Expenditure		
Expected return on scheme assets	-	
Interest cost	407	36
Net Interest Cost	407	36
Total Post-employment Benefit charged to the (Surplus) or Deficit on the Provision of Services	2,681	2,56
Other post-employment benefit charged to the Comprehensive Income and I	Expenditure Sta	atement
Return on plan assets excluding amounts included in net interest	(4,143)	77
Actuarial (gains)/losses arising from changes in demographic assumptions	(281)	(293
Actuarial (gains)/losses arising from changes in financial assumptions	(4,347)	(20,949
Other Experience adjustments	113	2,22
Effect of Asset Ceiling Adjustment	-	3,95
Total remeasurements recognised in the Comprehensive Income and	(8,658)	(14,297
Expenditure Statement	(0,000)	(1,1,201
Total post-employment Benefit charged to the Comprehensive Income and	(5,977)	(11,735
Expenditure statement	(0,011)	(11,700
Movement in Reserves Statement		
Reversal of net charges made to the Surplus or Deficit for the Provision of Services for	(2,681)	(2,562
post-employment benefits	(_,-,-,-,)	(_,•••
Actual amount charged against the General Fund Balance for pensions in the year (Employers contributions paid to the scheme)	1,063	1,23
Total Movement in Reserves	(1,618)	(1,324

2022/23	Firefighters' Pension Scheme 1992	Firefighters' Pension Scheme 2006	Firefighters' Pension Scheme 2015	Injury Benefit Scheme	Consolidated Firefighters' Pension Schemes
	£000	£000	£000	£000	£000
Comprehensive In	come and Expenditu	re Statement			
Cost of Services					
Current service cost			7,290	180	7,470
Past service cost	10,450	1,270	(11,720)	-	-
Total Service Cost	10,450	1,270	(4,430)	180	7,470
Financing and Inve	estment Income and	Expenditure			
Interest cost	11,000	770	1,350	120	13,240
Net Interest cost	11,000	770	1,350	120	13,240
Total Post-employment Benefit charged to the (Surplus) or Deficient on the Provision of Services Other post-employment benefit charged to	21,450	2,040 e Income and Ex	(3,080) penditure Staten	300 nent	20,710
Actuarial (gains)/losses arising from changes in demographic assumptions	(7,470)	(1,790)	(6,960)	(70)	(16,290)
Actuarial (gains)/losses arising from changes in financial assumptions	(118,380)	(12,500)	(25,890)	(70) (940)	
Other Experience adjustments	(118,380) 25,840	(12,500) 1,090	(23,890) 180	(940)	· · ·
Total remeasurements recognised in the Comprehensive Income		1,030	100	(420)	20,030
and Expenditure Statement	(100,010)	(13,200)	(32,670)	(1,430)	(147,310)
Total post-employment Benefit charged to the Comprehensive	((,)	(,,-,	(-,,	(,,
Income and Expenditure statement	(78,560)	(11,160)	(35,750)	(1,130)	(126,600)
	t in Reserves Staten	nent			
Reversal of net charges made to the Surplus or Deficit for the Provision of Services for post-employment benefits Actual amount charged against the General Fund Balance for pensions in the	(21,450)	(2,040)	3,080	(300)	(20,710)
year (Employers contributions paid to the scheme)	13,970	200	(1,480)	130	12,820
Total Movement in Reserves	(7,480)	(1,840)	1,600	(170)	

2021/22	Firefighters' Pension Scheme 1992	Firefighters' Pension Scheme 2006	Firefighters' Pension Scheme 2015	Injury Benefit Scheme	Consolidated Firefighters' Pension Schemes
	£000	£000	£000	£000	£000
Comprehensive In	come and Expenditu	re Statement			
Cost of Services					
Current service cost	420	30	9,300	230	9,980
Past service cost	-	-	-	-	-
Total Service Cost	420	30	9,300	230	9,980
Financing and Inv	estment Income and	Expenditure			
Interest cost	8,410	580	900	90	9,980
Net Interest cost	8,410	580	900	90	9,980
Total Post-employment Benefit charged to the (Surplus) or Defic on the Provision of Services Other post-employment benefit charged to	8,830	610 Income and Ex	10,200 penditure Staten	320 nent	19,960
Actuarial (gains)/losses arising from changes in demographic assumptions	-	_	-	_	-
Actuarial (gains)/losses arising from changes in financial assumptions Other Experience adjustments Total remeasurements recognised in the Comprehensive Income	(4,520) (760)	(520) (590)	(950) 2,430	(40) (220)	
and Expenditure Statement	; (5,280)	(1,110)	1,480	(260)	(5,170)
Total post-employment Benefit charged to the Comprehensive	(0,200)	(1,110)	.,	()	(0,110)
Income and Expenditure statement	3,550	(500)	11,680	60	14,790
	nt in Reserves Staten	• •	,		,
Reversal of net charges made to the Surplus or Deficit for the Provision of					
Services for post-employment benefits	(8,830)	(610)	(10,200)	(320)	(19,960)
Actual amount charged against the General Fund Balance for pensions in the					
year (Employers contributions paid to the scheme)	13,880	240	(1,040)	120	13,200
Total Movement in Reserves	5,050	(370)	(11,240)	(200)	(6,760)

Pensions Assets and Liabilities Recognised in the Balance Sheet:

LGPS	2021/22	2022/23
	£000	£000
Present value of the defined benefit obligation	53,098	35,780
Fair value of plan assets	(40,125)	(39,731)
Asset Ceiling Adjustment	-	3,951
Net liability arising from defined benefit obligation	12,973	0

Reconciliation of Present Value of the scheme liabilities (defined benefit obligation):

LGPS	2021/22	2022/23
	£000	£000
Balance at 1st April	54,674	53,098
Current service cost	2,274	2,129
Past service costs (including curtailments)	-	64
Interest cost	1,138	1,483
Contributions by scheme participants	290	318
Benefits paid	(763)	(751)
Remeasurements arising from changes in assumptions	(4,515)	(20,561)
Balance at 31st March	53,098	35,780

Reconciliation of fair value of the scheme (plan) assets:

LGPS	2021/22	2022/23
	£000	£000
Balance at 1st April	34,661	40,125
Interest income	731	1,114
Contributions by scheme participants	290	318
Employer contributions	1,058	1,238
Benefits paid	(758)	(751)
Return on plan assets excluding amounts included in net interest	4,143	(771)
Remeasurements from other experiences	-	(1,542)
Balance at 31st March	40,125	39,731

The expected return on scheme assets is determined by considering the expected returns available on the assets underlying the current investment policy. Expected yields on fixed interest investments are based on gross redemption yields as at the Balance Sheet date. Expected returns on equity investments reflect long-term real rates of return experienced in the respective markets.

Reconciliation of Present Value of the Scheme Liabilities - Firefighters Schemes

	Firefighters' Pension Scheme 1992	Firefighters' Pension Scheme 2006	Firefighters' Pension Scheme 2015	Injury Benefit Scheme	Consolidated Firefighters' Pension Schemes
	£000	£000	£000	£000	£000
Opening balance at the 1st April 2021	427,170	29,100	39,660	4,600	500,530
Current service costs (net of employee contributions)	420	30	9,300	230	9,980
Past service costs	-	-	-	-	-
Contributions by scheme participants	150	20	1,660	-	1,830
Remeasurement gain:					
Actuarial gains/losses arising from changes in demographic assumptions	-	-	-	-	-
Actuarial gains/losses arising from changes in financial assumptions	(4,520)	(520)	(950)	(40)	(6,030)
Other experience	(760)	(590)	2,430	(220)	860
Finance Interest cost	8,410	580	900	90	9,980
Benefits paid	(14,030)	(260)	(620)	(120)	(15,030)
Closing balance at the 31st March 2022	416,840	28,360	52,380	4,540	502,120
Current service costs (net of employee contributions)	-	-	7,290	180	7,470
Past service costs	10,450	1,270	(11,720)	-	-
Contributions by scheme participants			1,870	-	1,870
Transfers In			80		80
Remeasurement gain:					
Actuarial gains/losses arising from changes in demographic assumptions	(7,470)	(1,790)	(6,960)	(70)	(16,290)
Actuarial gains/losses arising from changes in financial assumptions	(118,380)	(12,500)	(25,890)	(940)	(157,710)
Other experience	25,840	1,090	180	(420)	26,690
Finance Interest cost	11,000	770	1,350	120	13,240
Benefits paid	(13,970)	(200)	(390)	(130)	(14,690)
Closing balance at the 31st March 2023	324,310	17,000	18,190	3,280	362,780

The Local Government Pension Scheme's assets consist of the categories in the table, by proportion of the total assets held:

	202	1/22	202	2/23
	Bid	Percentage	Bid	Percentage
	Values	of Total	Values	of Total
	£000	Assets	£000	Assets
Cash and Cash Equivalents				
All	2,026	5%	2,006	5%
Quoted prices in active markets				
Equity Securities				
Consumer	47	0%	46	0%
Manufacturing	6	0%	6	0%
Energy and Utilities	58	0%	57	0%
Financial Institutions	81	0%	80	0%
Information Technology	17	0%	16	0%
Health and Care Other	33 94	0% 0%	32 93	0%
Debt Securities	94	0%	93	0%
UK Government	2.01.4	5%	1 000	E0/
Other	2,014 75	5% 0%	1,990 74	5% 0%
Investment Fund and Unit Trusts	75	0%	74	0%
Equities	44.400	200/	11 200	200/
Bonds	11,498	29% 0%	11,386	29%
Hedge Funds	-	0%	-	0% 0%
Other	- 3,412	9%	3,378	9%
Derivatives	0,412	570	5,570	570
Foreign Exchange	83	0%	83	0%
Quoted prices not in active markets	00	070	00	078
Debt Securities				
UK Government		0%	5	0%
	-	070	5	076
Real Estate	0.007	00/	0.057	00/
UK Property	3,087	8%	3,057	8%
Private Equity	0.000	70/	0.057	70/
All	2,683	7%	2,657	7%
Investment Fund and Unit Trusts				
Equities	6,976	17%	6,908	17%
Bonds	-	0%	-	0%
UK Government	-	0%	-	0%
Hedge Funds	-	0%	-	0%
Commodities Other	1,007	3%	997	3%
Infrastructure	4,830 2,098	12% 5%	4,783 2,077	12% 5%
Foreign Exchange	∠,098 _	5% 0%	2,077	5% 0%
Total	40.405		20 724	
Iviai	40,125	100%	39,731	100%

Basis for Estimating Assets and Liabilities

Liabilities have been assessed on an actuarial basis using the projected unit credit method, an estimate of the pensions that will be payable in future years dependent on assumptions about mortality rates, salary levels, etc.

The fund liabilities have been assessed by Hymans Robertson LLP for LGPS, and independent firm of actuaries, based on the latest full valuation of the scheme as at 31st March 2023.

The Firefighter Pension Scheme has been (GAD).

The estimation of the defined benefit obligations is sensitive to the actuarial assumptions set out in the table. The sensitivity analysis overleaf have been determined based on reasonable possible changes of the assumptions occurring at the end of the year, and assumes for each change that the assumption analysed changes while all the other assumptions remain constant.

The assumptions in longevity, for example, assume assessed by the Government Actuary's Department that life expectancy increases or decreases for men and women. In practice, this is unlikely to occur, and changes in some of the assumptions may be interrelated. The estimations in the sensitivity analysis have followed the accounting policies for the scheme, i.e. on an actuarial basis using the projected unit credit method. The methods and types of assumptions used in preparing the sensitivity analysis overleaf did not change from those used in the previous year.

The main assumptions used by the actuary have been:

	LGPS		Fire Pensi	on Scheme
	2021/22	2022/23	2021/22	2022/23
Mortality	assumptions:			
Longevity at 65 for current pensioners (years):				
Men	21.5	21.4	21.5	21.2
Women	24.0	24.2	21.5	21.2
Longevity at 65 for future pensioners (years):				
Men	22.4	22.4	23.2	22.9
Women	25.7	25.9	23.2	22.9
Benefit entitlen	nent assumpt	ions:		
Rate of increase in salaries	3.7%	3.5%	4.8%	3.9%
Rate of increase in pensions	3.2%	3.0%	3.0%	2.6%
Rate for discounting scheme liabilities	2.8%	4.8%	2.7%	4.7%
Take-up of option to convert annual pension into retirement lump-sum – relating to service pre April 2008	50.0%	55.0%	-	-
Take-up of option to convert annual pension into retirement lump-sum – relating to service post April 2008	75.0%	55.0%	-	-
Rate of inflation (firefighters schemes)	-	-	3.0%	2.6%

Impact on the Defined Benefit Obligation in the Plan/Scheme

The table opposite provides details on the		Change in A	ssumption
impacts in relation to any changes in assumptions.			Fire Pension
	L	.GPS	Schemes
		£000	£000
	Longevity (change of 1 year)	3,620	9,000
	Rate of increase in salaries (change of 0.5%)	1,431	4,000
	Rate of increase in pensions (change of 0.5%)	530	24,000
	Rate of discounting scheme liabilities (increase of 0.5%)	3,140	(25,000)

Impact on the CFA's Cash Flows

Local Government Pension Scheme

The LGPS is a funded scheme. The liabilities section shows the underlying commitments that the Authority has in the long run to pay postemployment (retirement) benefits. In previous years the CFA has shown a significant liability on the pension fund, however this year the CFA's share of the pension fund assets, exceeds the CFA's obligations due to the rise in long term interest rates leading to expected higher returns on investments. However, the accounting standards require this to be shown as nil due to the CFA's minimum funding contribution for future years being more than the future years service cost. Therefore, following the asset ceiling requirements this year the final position shown is neither an asset nor a liability.

Firefighters Pension Scheme

The Fire Pension schemes are unfunded schemes and therefore have no target funding level.

The methodology for calculating employer contribution rates to the Fire Pensions Schemes for the 2012 valuation is set out in 'The Public Services (Valuations and Employer Cost Cap) Directions 2014'.

Note 38 Contingent Liabilities

As a result of the McCloud/Sargeant pensions age discrimination ruling, fire services are required to remedy pensions for the period 1 April 2015 to 31 March 2022. This will give firefighters the opportunity to revert to their legacy scheme over this 7 year period.

In addition, certain on-call firefighters employed between 2000 and 2006 will be given an opportunity to buy back their pension from the date they started their on-call role. This is known as the second options exercise, arising from a ruling under the Part-time Workers Regulations (the Matthews/ O'Brien judgement). At the current time there is uncertainty around what funding will be provided to pay for backdated employer pension contributions, tax, interest and potentially legal claims.

Note 39 Nature and Extent of Risks arising from Financial Instruments

The CFA's activities expose it to a variety of financial risks:

~ Credit risk - the possibility that other parties might fail to pay amounts due to the CFA

~ Liquidity risk - the possibility that the CFA might not have funds available to meet its commitments to make payments

~ Market risk - the possibility that financial loss might arise as a result of changes in, for example, interest rates The CIPFA Code of Practice on Treasury Management has been adopted by the CFA and a Treasury Management Strategy is approved by the CFA each year. In addition, annual reports are presented to CFA which highlight investment and borrowing progress and explain departures from the strategy. In this way, the risks are actively managed.

Note 39 Nature and Extent of Risks arising from Financial Instruments (continued)

a) Credit Risk

Credit risk arises from deposits with banks and financial institutions and from providing chargeable services to customers. The CFA publishes criteria for lending surplus cash in the Medium Term Financial Strategy. The facilities applicable in this financial year are:

Institutions will be not be used where there are any doubts about their security.

Invoices to customers for chargeable services are of relatively low value.

The following analysis summarises the CFA's potential maximum exposure to credit risk based on actual experience in terms of deposits and percentage of debt which has been written off as unrecoverable over the last three years in terms of debtors. All deposits shown on the Balance Sheet as at the 31st March 2023 were repaid to the CFA before the date the Statement of Accounts was authorised for issue where repayment was due in this period. There is no reason to doubt the credit quality of any of the customers amounts, whether current or past due for payment.

The majority of the CFA's liquid cash is invested with Leicester City Council, who also govern the CFA's Treasury Management activities.

Investment Type	Minimum Credit Criteria / Sector Colour Band	Max % of total investments/ £ limit per institution	Max. Maturity Period
Money Market Funds	AAA	100%	Liquid
Local Authorities	N/A	100%	1 Year
	Blue		Up to 1 year
Term Deposits with Bank	Orange	£5m	Up to 1 year
and Building Societies	Red	2.5111	Up to 6 months
	Green		Up to 3 months

Loans and Receivables	1st April 2022	31st March 2023	Est. Maximum Exposure to Credit Risk	Historical Experience of Default
	£000	£000	£000	£000
Deposits with banks, financial institutions	1,834	1,283	0	0
Deposits with local authorities	12,475	13,975	0	0
Trade Debtors				
- not yet due for payment	16	40	0	0
- past due date for payment	18	37	0	0
Total	14,343	15,335	0	0

Note 39 Nature and Extent of Risks arising from Financial Instruments (continued)

The past due amount is analysed by age as follows:

	1st April 2022 31st March 202		
	£000	£000	
Less than 1 month overdue	16	67	
1-2 months overdue	0	6	
2-6 months overdue	1	3	
Over 6 months overdue	17	1	
Total	34	77	

Maturity Structure of Fixed Interest Rate Borrowing 2022/23					
	Lower Limit	Upper Limit			
Less than 1 year	0%	30%			
12 months to 2 years	0%	30%			
2 years to 5 years	0%	50%			
5 years to 10 years 0% 70%					
10 years and above	25%	100%			

Liquidity Risk

The CFA has a comprehensive cash flow management system that seeks to ensure that cash is available as needed. If unexpected movements happen, the CFA is able to access borrowings from Leicester City Council, money markets and the PWLB. There is no significant risk that it will be unable to raise finance in order to meet its commitments under financial instruments. Instead the risk is that the CFA is exposed to is that it will be bound to replenish a significant proportion of its borrowings when interest rates are unfavourable. The CFA sets limits on the proportion of borrowings during specified periods. The maturity analysis of financial liabilities is as follows:

All trade and other payables are due to be repaid in less than one year.

Market Risk

The CFA is exposed to risk in terms of its exposure to interest rate movements on its borrowing and investments. Movements in interest rates have a complex impact. For instance, a rise in interest rates would have the following effects:

~ borrowings at fixed rates – the fair value of the liabilities borrowings will fall

 \sim investments at variable rates – the interest income credited to the Surplus or Deficit on the Provision of Services will rise

~ investments at fixed rates – the fair value of the assets will fall.

Borrowings are not carried at fair value, so nominal gains and losses on fixed rate borrowings would not impact on the Surplus of Deficit on the Provision of Services or Other Comprehensive Income and Expenditure. However, changes in interest payable and receivable on variable rate borrowings and investments will be posted to the Surplus or Deficit on the Provision of Services and affect the General Fund Balance. Movements in the fair value of fixed rate investments that have a quoted market price will be reflected in Other Comprehensive Income and Expenditure.

The CFA has a number of strategies for managing interest rate risk. Policy is to aim to have no borrowings in variable rate loans. During periods of falling interest rates, and where economic circumstances make it favourable, fixed rate loans will be repaid early to limit exposure to losses. The team responsible for Treasury Management has an active strategy for assessing interest rate exposure that feeds into the setting of the annual budget and which is used to revise the budget during the year. This allows any adverse changes to be accommodated.

	£000
Additional interest receivable on variable rate investments (has a positive impact on the Surplus or Deficit on the Provision of Services)	148
Decrease in fair value of fixed rate borrowings liabilities (no impact on the Surplus or Deficit on the Provision of Services or Other Comprehensive Income and Expenditure)	695

According to this assessment strategy, at the 31st March 2023 if interest rates had been 1% higher with all other variables held constant, the financial effects would be:

An average rate of 2.60% (£385k) was achieved for investments, therefore this is the maximum amount which could be lost.

Pension Fund Statement

Firefighters' Pension Fund

Fund Account	2021/22	2022/23	
	£000	£000	
Income to the fun	d		
Contributions receivable:			
Fire authority contributions in relation to pensionable pay	(4,127)	(4,425	
III health contributions	(85)	(67	
Firefighters' contributions	(1,817)	(2,033	
Transfers in from other schemes	(66)	(90	
Income to the fund	(6,095)	(6,615	
Spending by the fu	nd		
Benefits payable:			
Pensions	11,750	12,387	
Commutation and lump-sum retirement benefits	3,200	2,778	
Other payments	195	171	
Payments To and On Behalf of Leavers	-		
Transfers out to other schemes	-		
Spending by the fund	15,145	15,336	
Deficit for the year before top up grant receivable from Home Office	9,050	8,721	
Top-up grant received	(5,561)	(5,490)	
Net Grant Receivable	3,489	3,231	
Firefighters' Pension fund net assets statement	31st March 2022	31st March 2023	
	£000	£000	
Net current assets and liabilities:			
Pensions top up grant receivable from Home Office	3,489	3,23	
Net grant receivable	3,489	3,23 ²	

Pension Fund Statement (continued)

- In accordance with the requirements of IAS19 the actual cost of pensions required for council tax setting purposes is replaced by the current service cost of pensions in CIES, and reversed out in the MIRS.
- 2. Employee contributions, and employer contributions are paid into a separate account out of which pensions are paid. This is administered on behalf of the CFA by West Yorkshire Pension Fund. Any deficit on this account is made up by direct government funding from the Home Office.
- 3. It is these employer contributions (rather than the net cost of pensions) that are replaced in the CIES.
- 4. The Government has determined that this account is deemed a pension fund separate from the CIES and is thus reported on separately. There are no assets in this scheme and the difference between income and expenditure is met by direct government funding to balance the account to nil each year, and therefore there is no surplus or deficit on this fund to impact on overall CFA reserves.
- 5. Employer's and employee contribution levels are based on percentages of pensionable pay set nationally by the Government Actuary's Department and the Home Office respectively. They are both subject to triennial revaluation by the Government Actuary's Department.

- The pensions fund's accounts do not take account of liabilities to pay pensions and other benefits after the 31st March 2023. These can be found in note 37 in the notes to the accounts.
- The accounts are prepared in accordance with the same code of practice and accounting policies as outlined in the Statement of Accounting policies starting on page 26.

8.

- Any Government funding payable is paid in two instalments, 80% of the estimated annual amount in July and any further surplus or deficit settled with the Home Office following audit of the accounts for the year.
- 9. The fund is in deficit by \pounds 362,780k as at the 31st March 2023 (\pounds 502,120k as at the 31st March 2022).

Final Statement & Glossary

CFA Annual Governance Statement 2022/23

1. Introduction

The Combined Fire Authority (CFA) is committed to good corporate governance and complies with the CIPFA/SOLACE "Delivering Good Governance Framework" (2016). The Framework requires local authorities to be responsible for ensuring that:

- their business is conducted in accordance with all relevant laws and regulations
- public money is safeguarded and properly accounted for
- resources are used economically, efficiently and effectively to achieve agreed priorities which benefit local people

This statement is produced in fulfilment of the requirements under the Accounts and Audit Regulations, 2015, to prepare an annual governance statement.

2. The Arrangements

The CFA works within the governance framework summarised in Appendix 1, and has an approved Local Code of Corporate Governance. The following details how the CFA meets the requirements of the Framework through the core principles, systems, policies and procedures it has in place. Appendix 2 demonstrates how this has been assessed to inform the Annual Governance Statement.

We have the following codes and rules:

- Finance and Contract Procedure Rules
- Code of Conduct for Members
- Code of Conduct for Employees
- Anti-fraud, Bribery and Corruption Policy
- Whistleblowing Policy
- Organisational Risk Management

Our purpose is Safer People, Safer Places in both our communities and our workplaces. Our five key corporate strategies identified in our corporate plan and Integrated Risk Management Plan (IRMP) (Our Plan 2020-24) sets out how we will achieve this in each priority area. The strategies are:

- Safer Communities
- Response
- Finance and Resources
- People
- Governance

We monitor:

- Delivery of Our Plan
- Performance indicators
- Delivery of the budget
- Organisational Risk Register

We are transparent in our decision making through:

- Open CFA & committee meetings with published agenda, meeting papers and minutes
- Published Senior Leadership Team decisions
- Scrutiny of our project development programme through committees
- Stakeholder engagement on our budget; IRMP; key projects and partnership working
- Publication of Freedom of Information Act responses and transparency data

We are supported by:

- Leicester City Council who provide the position of Treasurer to make arrangements for the proper administration of the CFA's financial affairs
- Leicestershire County Council who provide the position of Monitoring Officer to maintain the constitution, ensure lawfulness and fairness in decision-making, supporting members and development
- A staff intranet, which provides guidance and policy documentation
- Senior Leadership Team, Tactical Management Team, Project Boards and Project Teams led by senior, middle and supervisory managers to implement effective delivery of service priorities
- Support provided by specialist teams e.g Finance, IT, HR, Estates etc

We review processes and delivery throughout the year supported by:

- Internal Audit
- External Audit
- Corporate Governance Committee
- Annual Report and Statement of Assurance

3. Significant Governance Issues

The CFA's review of processes enables the identification of any areas of the CFA's activities where there are significant weaknesses in financial controls, governance arrangements or the management of risk. Overall from this year's work, it can be concluded that controls are operationally effective and that the authority's financial management arrangements conform to the governance requirements of the CIPFA 'Statement on the Role of the Chief Financial Officer in Local Government'. This has been supported by the internal audit opinion which stated:

"The HolAS gives reasonable assurance that overall the control environment remained adequate and effective. Whilst there were isolated high risk rated weaknesses identified in some areas, controls to mitigate key risks are generally operating effectively. The HolAS was on the whole satisfied with management's response to resolving identified issues and welcomed the Committee's support and engagement over them. However, the arrangements to enable the Corporate Governance Committee to effectively monitor the progression and implementation of Internal Audit Service high importance recommendations require improvement." Risk management and internal control are a significant part of the governance framework and are designed to manage risk to a reasonable level. We cannot eliminate all risk of failure to achieve policies, aims and objectives however the above controls provide reasonable but not absolute assurance of effectiveness.

Areas of significant risk or priorities for action have been identified and are listed on the following pages, along with an update of the issues identified last year.

Follow Up of Issues Identified in 2021/22

Issue Identified	Action taken to date:
Budget Strategy - There are no government spending plans beyond 2022/23.	The CFA has a balanced budget for 2022/23. The local government finance settlement for 2023/24 allowed all fire and rescue authorities to increase Band D taxes by £5 in 2023/24. The CFA approved the increase to lead to a more sustainable position for the future, including meeting the costs of the higher pay awards and other inflationary pressures.
Construction cost inflation pressures – It is nationally documented that construction cost inflation is increasing the cost of capital projects. There are several issues affecting construction prices such as:	The CFA monitored expenditure closely throughout the year. Increased projections for inflation were built into the capital budget for 2023/24.
Covid 19,	
Brexit effect on imported materials,	
Ukraine invasion and economic sanctions against Russia.	
All of the above are contributing to some extent to altering the construction cost landscape of materials.	

Issues Identified in 2021/22 (continued)

Issue Identified	Action taken to date:
Inflation & Supply Chain issues – in addition to the cost pressures being seen in relation to construction contracts, the CFA continues to see similar pressures impacting the revenue budgets etc. In particular, in relation to both utility bills and fuel prices. Higher than budgeted pay claims and awards are also a risk, together with any industrial action that may result.	The CFA monitored expenditure closely throughout the year. An inflation provision was created as part of the 2023/24 budget setting process in order to fund any higher than budgeted pay awards. The contingency arrangements for firefighter strike cover were not required as the firefighters pay award for 2022/23 & 2023/24 was agreed in March 2023.
 Firefighters pensions remedy – All fire & rescue authorities could potentially see significant one-off cost pressures relating to the two firefighter pension schemes remedies that will allow firefighters to buy back pensions over a number of years. The two pensions remedies are: McCloud/ Sargeant Matthews/ O'Brien There is uncertainty around how much funding will be provided by central government to cover additional costs in relation to employer pension contributions, tax, interest and legal action. 	The CFA continued to monitor developments with the Firefighters pensions remedy. The CFA is in the process of putting in further staffing resources for the pensions remedy. A regional pensions group was formed including Leicestershire, Derbyshire & Nottinghamshire fire & rescue services to monitor developments and actions that needed taking. The Local Government Association continues to deliver updates to all fire & rescue authorities on a fortnightly basis.

Issues Identified in 2022/23

The areas of significant risk or priorities for action that have been identified are listed below:

Issue Identified	Planned Action:
Budget Strategy - There are no government spending plans beyond 2023/24.	The CFA will continue to monitor its finances closely during 2023/24. The overall local government finance settlement covers 2023/24 to 2025/26.
Economic instability and rising inflation – A weak national economy and high inflation pushes up costs, and limits the supply of goods, supplies and services. Significantly increased costs for services and for capital schemes can result in overspends, budget pressures and inability to meet demand. Lack of availability of key supplies, goods and services and relevant skills and expertise can cause delays and risk ability to deliver services and capital schemes.	The CFA will continue to monitor capital budgets and ensure during inception of projects that inflation is built into projects. The CFA will seek to address the higher firefighters pay award and other inflationary pressures in 2023/24 and future years' budgets.

Issues Identified in 2022/23 (continued)

The areas of significant risk or priorities for action that have been identified are listed below:

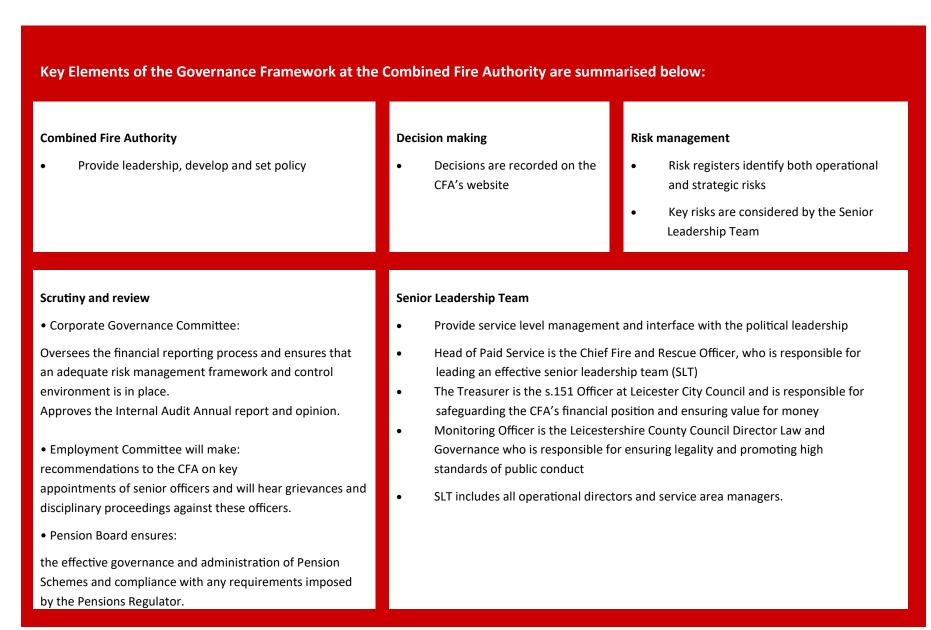
Issue Identified	Planned Action:
Firefighters pensions remedy – All fire & rescue authorities could potentially see significant one-off cost pressures relating to the two firefighter pension schemes remedies that will allow firefighters to buy back pensions over a number of years.	The CFA will continue to monitor any developments with the Firefighters pensions remedy. Regulations are due to published in September 2023 for both pensions' remedies. This should hopefully provide further clarity on any potential additional costs that will need to be borne by fire & rescue authorities.
The two pensions remedies are:	
 McCloud/ Sargeant 	
Matthews/ O'Brien	
There is uncertainty around how much funding will be provided by central government to cover additional costs in relation to employer pension contributions, tax, interest and legal action.	
Mobilising system replacement — The supplier of the mobilising system, Systel, has been placed into administration in France and has applied to the French courts for protection which could allow renegotiation of unprofitable contracts or parts thereof. The Authority considers there is significant risk on the reliability of the availability of the contract and the ability for Systel to perform the services.	Proposals for awarding a contract for the provision of a new mobilising system will be considered by the CFA on 1 June 2023.

4. Conclusion

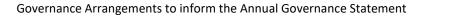
We propose over the coming year to take steps to address the above matters to further enhance our governance arrangements. We are satisfied that these steps will address the need for improvements that were identified in our review of effectiveness and will monitor their implementation and operation as part of our next annual review.

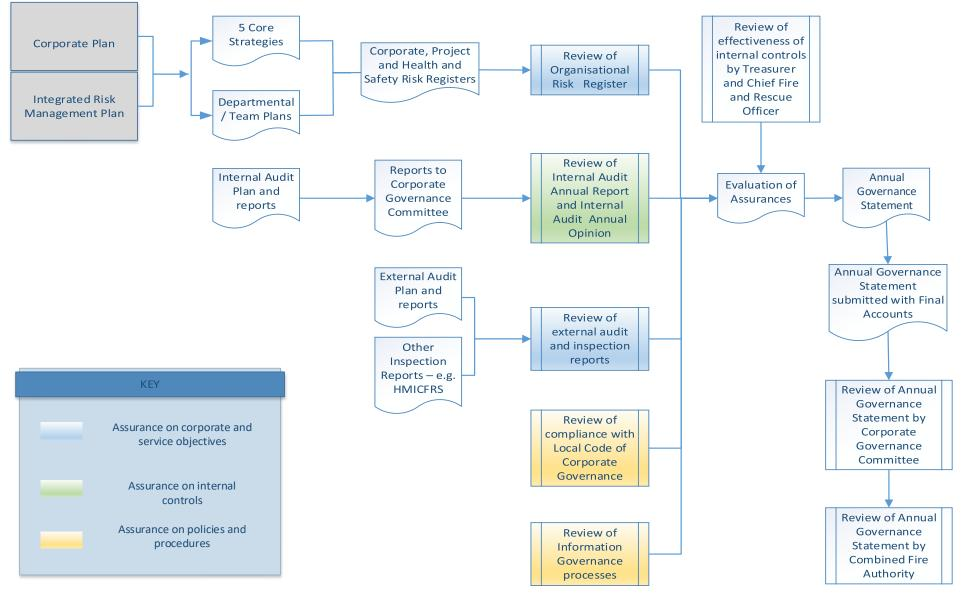
(Chair)		(Date)
	(Chief Fire and Rescue Officer)	(Date)
	(Treasurer)	(Date)

The Combined Fire Authority had the following governance arrangements in place during 2022/23.



Appendix 1





105 DRAFT ANNUAL ACCOUNTS 2022/23

Appendix 2

Glossary

This Glossary explains terms that may be encountered in discussion of Local Government finance. Definitions are intended to assist a general audience, rather than reflecting exactly the technical sense in which the terms are used.

Accruals

The concept that income and expenditure are recognised as they are earned or incurred, not as A publication produced by the Chartered Institute of money is received or paid.

Amortisation

The reduction of the value of an intangible asset by pro-rating its cost over a period of years.

Capital Expenditure

Expenditure on the acquisition of non current assets or expenditure which adds to and not merely maintains the value of existing non current assets.

Capital Receipts

Income from the sale of assets. Such income may only be used to repay loan debt or to finance new capital expenditure.

Cash Equivalents

Cash equivalents are short-term, highly liquid investments that are readily convertible to known amounts of cash and which are subject to an insignificant risk of changes in value.

Chartered Institute of Public Finance and Accountancy (CIPFA)

The principal accountancy body dealing with Local Authority and Public Sector finance.

Code of Practice on Local Authority Accounting (The Code)

Public Finance and Accountancy (CIPFA) that provides comprehensive guidance on the content of the Authority's Statement of Accounts.

Contingent Liability

A possible obligation arising from past events whose existence will be confirmed by the occurrence of an uncertain future event not wholly within the CFA's The CFA's main revenue account, covering the net control. It can also be a present obligation arising from past events where it is not probable that a transfer of economic benefits will be required or where the amount of the obligation is uncertain.

Creditors

Amounts owed by the CFA for which payment has not been made by the end of the financial year.

Debtors

Amounts due to the CFA but unpaid at the end of the financial year.

Depreciation

The measure of the wearing out, consumption, or other reduction in the usual economic life of a non current asset during the accounting period.

Finance Lease

A method of financing the acquisition of assets. Legally the assets are owned by the lessor, although

the risks and rewards of ownership of the assets pass to the lessee. The assets are shown on the Balance Sheet of the CFA.

Financial Instrument

Any contract which gives rise to a financial asset of one entity and a financial liability of another. Typical financial instruments are: trade pavables, bank deposits, trade receivables and investments.

General Fund

cost of all services.

Government Actuary's Department

A Government Department that provides advice upon public sector pension arrangements, social security provision and regulators of private pension policies.

Glossary (continued)

Impairment

A reduction in the value of an asset, which is additional to the expected depreciation of that asset. Impairment may be a result of, for example, physical damage or reducing prices.

Non– Current Assets

Property, plant and equipment that yield benefits to the CFA for a period of more than one year.

Operating Lease

A method of financing the acquisition of assets, notably equipment, vehicles, plant etc. which involves the payment of a rental by the user for a period which is normally substantially less than the useful economic life of the asset.

Provision

A liability or loss relating to a past event which is likely or certain to be incurred but uncertain as to the date when it will arise, which can be reasonably estimated.

Reserve

An amount set aside for purposes falling outside the definition of a provision. Reserves include earmarked reserves set aside for specific policy purposes and balances which represent resources set aside for general contingencies.

Revenue Expenditure and Income

Expenditure and income arising from the day to day operation of the CFA.

Special Services

Incidents not relating to fires or road traffic collisions including the rescue of people and animals, gaining entry to properties and any other requests for assistance from other emergency services such as Leicestershire Police and The East Midlands Ambulance Service.

Note References

Note 1	Accounting Policies	Note 20
Note 2	Expenditure and Funding Analysis	Note 21
Note 3	Accounting standards issued but not yet adopted	Note 22
Note 4	Critical judgments in applying accounting policies	Note 23
Note 5	Assumptions Made about the Future and other Major Sources of Estimation Uncertainty	Note 24
Note 6	Material Items of Income and Expense	Note 25
Note 7	Events After the Balance Sheet Date	Note 26
Note 8	Note to the Expenditure and Funding Analysis	Note 27
Note 9	Adjustments between Accounting Basis and Funding Basis under	Note 28
	Regulations	Note 29
Note 10	Movements in Earmarked Reserves	Note 30
Note 11	Other Operating Expenditure	Note 31
Note 12	Financing and Investment Income and Expenditure	Note 32
Note 13	Taxation and Non-Specific Grant Income and Expenditure	Note 33
Note 14	Expenditure and Income Analysed by Nature	Note 34
Note 15	Property, Plant and Equipment	Note 35
Note 16	Intangible Assets	Note 36
Note 17	Financial Instruments	Note 37
Note 18	Inventories	Note 38
Note 19	Debtors	Note 39

Note 20	Cash and Cash Equivalents
Note 21	Creditors
Note 22	Provisions
Note 23	Usable Reserves
Note 24	Unusable Reserves
Note 25	Cash Flow Statement - Operating Activities
Note 26	Cash Flow Statement - Investing Activities
Note 27	Cash Flow Statement - Financing Activities
Note 28	Trading Operations
Note 29	Members' Allowances
Note 30	Officers' Remuneration
Note 31	External Audit Costs
Note 32	Grant Income
Note 33	Related Parties
Note 34	Capital Expenditure and Capital Financing
Note 35	Leases
Note 36	Termination Benefits
Note 37	Defined Benefit Pension Schemes
Note 38	Contingent Liabilities
Note 39	Nature and Extent of Risks Arising from Financial Instruments