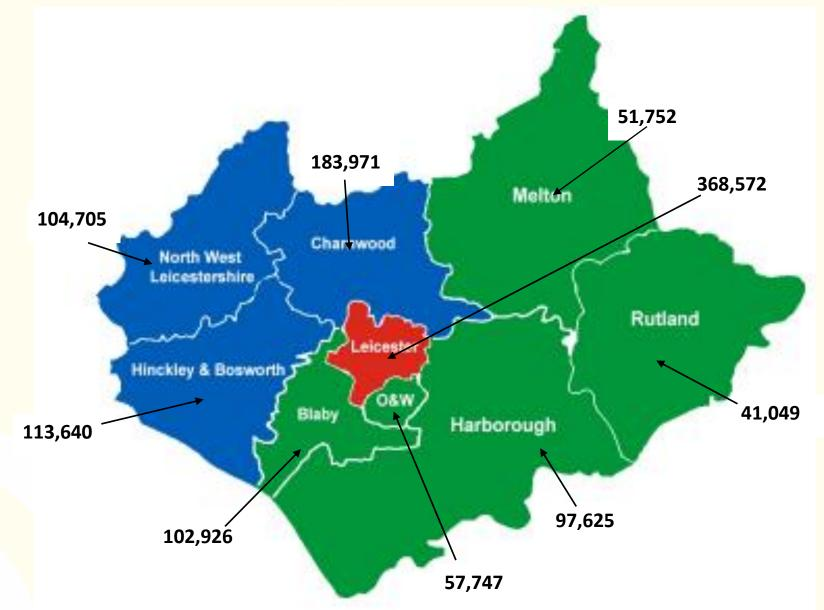


# ANNUAL EQUALITIES REPORT 2022 - 2023 Supporting Information



### Population of Leicester, Leicestershire and Rutland

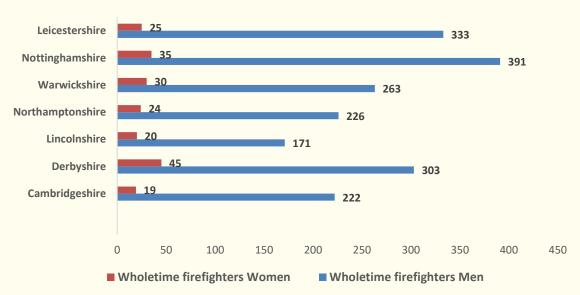


Combined total for Leicester,
Leicestershire and Rutland:
1,121,987

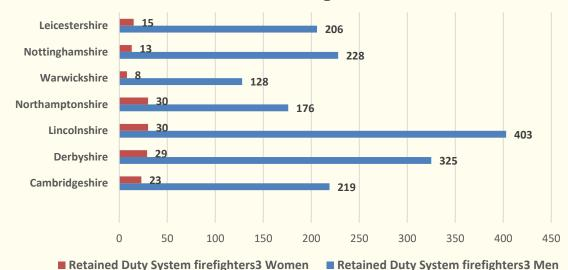


## Regional Comparison – Gender, Firefighters





#### **Retained Firefighters**

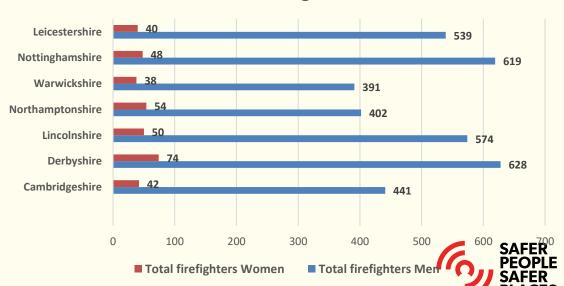


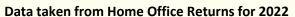
#### **Fire Control**



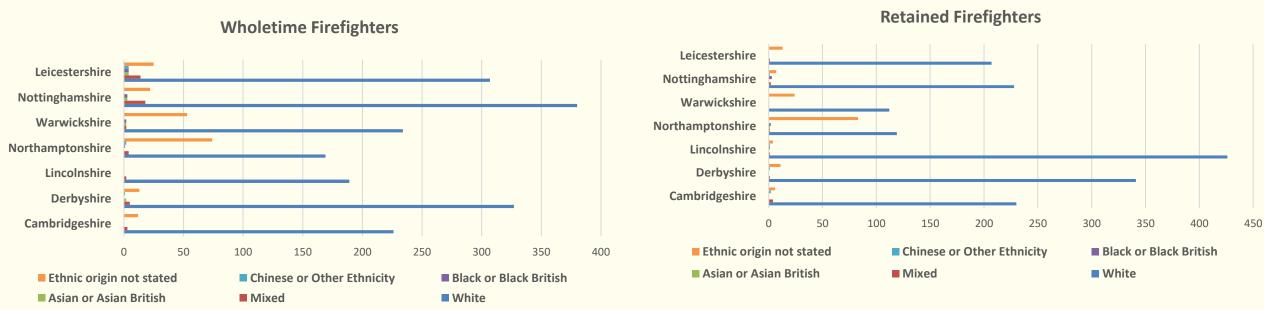
Other Women Men

#### **Total Firefighters**

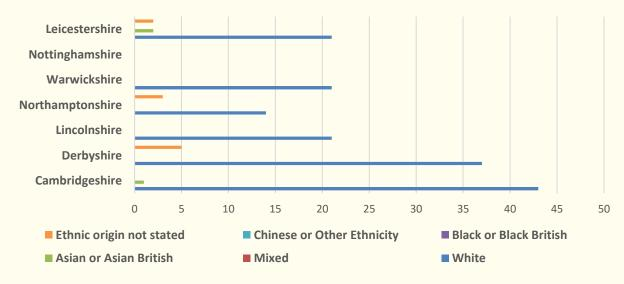




## Regional Comparison - Ethnicity









#### What this data tells us?

- Ethnic diversity within Leicestershire Fire and Rescue Service is comparable to regional forces.
- A disproportionately high number of firefighters in all regional fire services are from a White background
- Declaration of ethnicity data within LFRS is higher amongst full time firefighters than other groups
- The diversity across all firefighter roles within LFRS is disproportionality low in those from Black or Minority Ethnic backgrounds compared to the ethnic diversity across Leicester, Leicestershire and Rutland.

#### What are we doing as a result?

- Utilise positive action initiatives to continue to target recruitment campaigns and marketing material to under-represented communities.
- Continue to develop and provide a range of informal development interventions for individuals from under-represented groups.
- Encourage use of coaching and mentoring, including reverse-mentoring, across the service to support individuals from under-represented groups.
- Continue to listen to the voices of our employees from under-represented groups to build trust and confidence in recruitment, retention and progression.
- Increase community engagement to understand the barriers to recruiting people from Black and Minority Ethnic communities.